County	Facility Name	Address	City	Zip	CON APP	<u>Li</u> SNF	censed Be	ds* TOTAL	4th Qtr 2023 %**	1st Qtr 2024 %***	2nd Qtr 2024 %****	3rd Qtr 2024 %*****	4th Qtr 2024 %******	1st Qtr 2025 %******	Average 6 Qtrs
St Charles	Abbey Senior Health	206 North Main St	O'Fallon	63366	0	55	0	55	87.0%	91.6%	92.7%	94.1%	92.2%	95.1%	92.1%
St Louis	Aberdeen Heights	505 Couch Ave	Kirkwood	63122	0	38	16	54	91.6%	89.1%	88.5%	52.4%	84.5%	93.8%	83.2%
Andrew	Abundant Acres Care and Rehab	13277 State Route D	Savannah	64485	0	88	0	88	42.2%	57.2%				61.2%	53.5%
St Louis	Ackert Park Skilled Nursing and Rehabilitation Center	894 Leland Ave	University City	63130	0	119	0	119	40.2%	39.9%	38.4%	40.6%	44.6%	36.1%	40.0%
Henry	Adair Village	1801 North Gaines Dr	Clinton	64735	0	120	0	120	23.4%	28.0%	40.8%	30.9%	32.6%	39.8%	32.6%
Buchanan	Advanced Care of St. Joseph	3002 N 18th St	St Joseph	64505	0	180	0	180	60.8%	67.3%	69.5%	71.9%	76.7%	78.3%	70.7%
St Louis	Aegis Health and Rehabilitation	1441 Charic Dr	Wildwood	63021	0	66	0	66	64.8%	57.5%	63.0%	70.7%	76.9%	86.0%	69.8%
Jackson	Alpine Breeze Health and Wellness	6124 Raytown Rd	Raytown	64133	0	154	0	154	58.2%	61.1%	73.8%	74.0%	72.4%	77.1%	69.4%
St Louis	Amberwood Estates Nursing and Rehabilitation	5303 Bermuda Drive	Normandy	63121	0	115	0	115	82.1%	80.5%	76.9%	77.9%	69.8%	67.8%	75.8%
Lafayette	Apple Ridge Care Center	100 West Thomas Ave	Waverly	64096	0	60	0	60	71.4%	68.3%	62.5%	61.8%	67.2%	72.5%	67.3%
St Clair	Appleton City Manor	600 North Ohio St	Appleton City	64724	0	60	0	60	68.3%	70.1%	60.9%	64.8%	51.3%	40.2%	59.3%
St Louis	Arbor Hills Nursing and Rehabilitation Center (Opened 1/19/2022)	800 Chambers Road	Ferguson	63135	0	150	0	150	42.2%	46.7%	52.0%	55.7%	59.5%	55.6%	52.0%
Jefferson	Arbor View Nursing and Rehabilitation	6400 The Cedars Court	Cedar Hill	63016	0	150	0	150	56.5%	56.5%	54.0%	55.1%	59.9%	60.2%	57.0%
Jackson	Armour Oaks Senior Living Community	8100 Wornall Rd	Kansas City	64114	0	38	0	38	91.6%	87.7%	83.0%	78.2%		82.4%	84.6%
Camden	Arrowhead Senior Living Community	6100 Arrowhead Drive	Osage Beach	65065	0	80	0	80	47.0%	47.0%	52.8%	54.1%	62.5%	63.7%	54.5%
Greene	Ash Grove Healthcare Facility	401 N Medical Dr	Ash Grove	65604	0	82	0	82	94.6%	96.6%	93.2%	91.4%	92.1%	91.5%	93.2%
Boone	Ashland Healthcare (Closed 4/8/24)	300 South Henry Clay Blvd	Ashland	65010	0	0	0	0							0.0%
Cooper	Ashley Manor Health & Rehabilitation	1630 Radio Hill Rd	Boonville	65233	0	52	0	52	91.3%	89.3%	84.9%	86.6%	85.1%	88.5%	87.6%
St Charles	Aspen Point Health and Rehabilitation	2840 West Clay St	St Charles	63301	0	180	0	180	0.0%	35.4%				30.1%	21.7%
Stoddard	Aspire Senior Living Advance	315 South Tilley St	Advance	63730	0	70	0	70	52.2%	50.6%	51.4%	52.0%	49.5%	43.7%	49.9%
Mississippi	Aspire Senior Living East Prairie	186 Millar Rd	East Prairie	63845	0	70	0	70	32.3%	32.9%	37.9%	42.5%	41.4%	44.6%	38.6%
Clay	Aspire Senior Living Excelsior Springs	1003 Meadowlark Ln	Excelsior Springs	64024	0	108	0	108	66.6%	67.3%	63.6%	61.4%	71.6%	73.0%	67.2%
Montgomery	Aspire Senior Living Jonesburg	308 Cedar Ave	Jonesburg	63351	0	90	0	90	70.7%	63.9%	65.3%	67.3%	69.8%	63.2%	66.7%
Dunklin	Aspire Senior Living Malden	1209 Stokelan	Malden	63863	0	70	0	70	39.2%	39.0%	47.2%	53.2%	53.8%	54.2%	47.8%
Randolph	Aspire Senior Living Moberly	700 East Urbandale Dr	Moberly	65270	0	120	0	120	58.7%	58.0%	54.8%	53.4%	56.0%	54.4%	55.9%
Jackson	Aspire Senior Living Oak Grove	2108 South West Mitchell	Oak Grove	64075	0	90	0	90	95.6%	96.6%	95.4%	92.3%	96.0%	95.2%	95.2%
Platte	Aspire Senior Living Platte City	220 O'Rourke	Platte City	64079	0	120	0	120	52.1%			48.3%	55.0%	55.3%	52.7%
Butler	Aspire Senior Living Poplar Bluff	3001 May St	Poplar Bluff	63901	0	120	0	120	36.2%	36.5%	32.4%	32.9%	36.2%	36.2%	35.1%
St Louis	Athene Nursing and Rehabilitation	13995 Clayton Rd	Town and Country	63017	0	282	0	282	44.8%	32.8%	62.3%	64.6%	19.0%	52.9%	46.0%
St Louis	Atrium Place Health and Rehabilitation	2600 Redman Rd	St Louis	63136	0	120	0	120	68.7%	68.2%	94.4%	73.9%	78.1%	74.3%	76.3%
Phelps	Aurora Health and Rehabilitation	1200 McCutchen Dr	Rolla	65401	0	116	0	116	0.0%	60.7%	63.8%	66.7%	63.5%	66.4%	53.4%

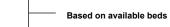
Printed by the Certificate of Need Program in cooperation with the Division of Regulation and Licensure. (An empty field signifies "no information" either because the facility recently opened, is closed, or did not submit a report for the quarter. See facility name fo special notes.)

\*ALL licensed beds as of March 31, 2025

\*\*info based on October - December 2023 DRL Survey

\*\*\*\*\*info based on July - September 2024 DRL Survey
\*\*\*\*\*info based on October - December 2024 DRL

Survey



<sup>\*\*\*</sup>info based on January - March 2024 DRL Survey

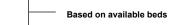
<sup>\*\*\*\*</sup>info based on April - June 2024 DRL Survey

County	Facility Name	Address	City	Zip	CON APP	<u>Li</u> SNF	censed Be	ds* TOTAL	4th Qtr 2023 %**	1st Qtr 2024 %***	2nd Qtr 2024 %****	3rd Qtr 2024 %*****	4th Qtr 2024 %******	1st Qtr 2025	Average 6 Qtrs
Lawrence	Aurora Nursing	1700 S Hudson Ave	Aurora	65605	0	125	0	125	54.4%	47.2%	43.0%	43.8%	43.8%	44.8%	46.2%
Wright	Autumn Oaks Caring Center	1310 Hovis St	Mountain Grove	65711	0	120	0	120	55.0%	64.0%	55.6%	60.4%	57.5%	56.6%	58.2%
St Louis City	Avalon Garden	4359 Taft Ave	St Louis	63116	0	77	0	77	82.6%	76.4%	71.8%	67.3%	41.1%	66.6%	65.4%
Clay	Avalon View Health and Wellness	1200 West College St	Liberty	64068	0	140	0	140	58.5%	60.4%	68.6%	72.8%	75.1%	75.8%	68.5%
Jefferson	Baisch Nursing Center	3260 Baisch Dr	Desoto	63020	0	61	0	61	86.1%	87.2%	82.8%	89.5%	90.3%	82.2%	86.4%
Boone	Baptist Home at Ashland, The (CON App 3/1/21 & 7/24/23)	5751 Baptist Home Ave	Ashland	65010	54	0	0	0							0.0%
Bates	Baptist Homes of Adrian (Opened 2/28/2	402 W. 1st Street	Adrian	64720	0	38	0	38			0.1%	29.7%	52.7%	63.3%	36.4%
Iron	Baptist Homes of Arcadia Valley	101 Riggs-Scott Ln	Ironton	63650	0	0	49	49	43.4%	44.6%	55.2%	59.6%	56.2%	55.8%	52.2%
Jackson	Baptist Homes of Independence	17451 Medical Center Parkway	Independence	64057	0	118	0	118	21.1%	21.4%	41.5%	41.1%		46.8%	34.3%
Christian	Baptist Homes of Ozark (CON App SNF beds 7/24/23)	1625 West Garton Rd	Ozark	65721	24	0	33	33	85.8%	83.9%	85.9%	75.2%	67.3%	84.8%	80.5%
Clay	Baptist Homes Smithville	106 Hospital Dr	Smithville	64089	48	0	0	0							0.0%
Audrain	Baptist Homes, Tri-County	601 North Galloway Rd	Vandalia	63382	0	90	0	90	52.8%	55.8%	61.4%	63.3%	63.0%	60.7%	59.5%
St Louis	Barnes-Jewish Extended Care	401 Corporate Park Dr	St Louis	63105	0	120	0	120	52.6%	55.7%	56.8%	56.5%	53.9%	60.5%	56.0%
Cass	Beautiful Savior Home	1003 S Cedar St	Belton	64012	0	126	0	126	64.9%	59.6%	61.7%	68.1%	61.0%	64.2%	63.2%
St Louis City	Beauvais Rehab and Healthcare Center	3625 Magnolia Ave	St Louis	63110	0	184	0	184	73.5%	76.2%	73.5%	72.2%	68.9%	74.6%	73.1%
St Louis	Bellefontaine Gardens Nursing & Rehab (Closed 4/9/24)	9500 Bellefontaine Rd	St Louis	63137	0	0	0	0							0.0%
Buchanan	Belleview Care Center	1616 Weisenborn Rd	St Joseph	64507	0	90	0	90	76.3%	77.1%	88.7%	88.2%	91.6%	90.5%	85.4%
Iron	Belleview Valley Nursing Home	23144 Hwy 32	Belleview	63623	0	122	0	122	78.8%	78.1%	79.5%	72.5%	65.9%	70.9%	74.3%
Marion	Beloved Health and Rehabilitation Cente	328 Munger Lane	Hannibal	63401	0	111	0	111	78.0%	76.1%	90.3%	90.4%	77.9%	71.1%	80.7%
St Louis	Bentleys Extended Care	3060 Ashby Rd	Overland	63114	0	72	0	72	65.2%	59.1%	73.7%	65.0%	65.4%	71.9%	66.7%
St Louis	Bentwood Nursing & Rehab	1501 Charbonier Rd	Florissant	63031	0	116	0	116	91.0%	91.7%	90.1%	89.5%	89.5%	72.4%	87.4%
St Louis City	Bernard Care Center	4335 West Pine Blvd	St Louis	63108	0	141	0	141	90.8%	92.2%	94.0%	96.3%	93.8%	95.7%	93.8%
Mississippi	Bertrand Nursing and Rehab Center	603 West Hwy 62	Bertrand	63823	0	60	0	60	80.6%	82.5%	84.3%	85.9%	85.2%	87.2%	84.3%
Marion	Beth Haven Nursing Home	2500 Pleasant St	Hannibal	63401	0	105	0	105	74.5%	75.6%	68.8%	68.4%	68.5%	63.8%	69.9%
St Louis	Bethesda Dilworth	9645 Big Bend Blvd	St Louis	63122	0	400	0	400	36.8%	37.2%	37.6%	37.2%	37.6%	36.9%	37.2%
St Louis	Bethesda Southgate	5943 Telegraph Rd	St Louis	63129	0	192	0	192	54.6%	55.4%	54.9%	57.3%	58.0%	56.1%	56.1%
Saline	Big Bend Retreat	620 North Emmerson	Slater	65349	0	0	60	60	53.4%	53.6%	54.7%	55.0%	54.1%	53.9%	54.1%
St Louis	Big Bend Woods Healthcare Center	110 Highland Ave	Valley Park	63088	0	135	0	135	62.7%	63.8%	68.1%	66.4%	66.5%	65.4%	65.5%
Polk	Big Spring Care Center for Rehab and Healthcare	202 East Mill St	Humansville	65674	0	60	0	60	74.8%	73.8%	75.1%	77.5%	74.0%	74.1%	74.9%
Greene	Birch Pointe Health and Rehabilitation	3705 S Jefferson Ave	Springfield	65807	0	120	0	120	81.7%	83.8%	93.3%	86.6%	89.2%	89.8%	87.4%
Jackson	Bishop Spencer Place, Inc, The	4301 Madison Ave	Kansas City	64111	0	57	0	57	90.2%	82.5%	85.2%	92.6%	91.2%	77.3%	86.5%

Printed by the Certificate of Need Program in cooperation with the Division of Regulation and Licensure. (An empty field signifies "no information" either because the facility recently opened, is closed, or did not submit a report for the quarter. See facility name fo special notes.)

\*ALL licensed beds as of March 31, 2025

\*\*\*\*\*info based on July - September 2024 DRL Survey \*\*\*\*\*info based on October - December 2024 DRL Survey



<sup>\*\*</sup>info based on October - December 2023 DRL Survey

<sup>\*\*\*</sup>info based on January - March 2024 DRL Survey

<sup>\*\*\*\*</sup>info based on April - June 2024 DRL Survey

County	Facility Name	Address	City	Zip	CON APP	<u>Lie</u> SNF	censed Be	ds* TOTAL	4th Qtr 2023 %**	1st Qtr 2024 %***	2nd Qtr 2024 %****	3rd Qtr 2024 %****	4th Qtr 2024 %******	1st Qtr 2025 %******	Average 6 Qtrs
St Louis City	Blue Circle Rehab and Nursing	2939 Magazine Street	St Louis	63106	0	90	0	90	71.9%	81.9%	82.3%	79.5%	81.6%	80.5%	79.6%
Jackson	Blue Springs Wellness & Rehabilitation	930 North East Duncan Rd	Blue Springs	64014	0	120	0	120	56.4%	59.8%	59.8%	55.8%		60.6%	58.5%
St Louis	Bluebird Wellness and Rehabilitation	9350 Green Park Rd	St Louis	63123	0	188	0	188	65.9%	76.9%	81.5%	84.8%	83.5%	88.5%	80.2%
Boone	Bluffs, The	3105 Bluff Creek Dr	Columbia	65201	0	132	0	132	89.7%	89.8%	89.5%	88.2%	88.3%	87.4%	88.8%
Reynolds	Brent B Tinnin Manor	220 Euel Polk Dr	Ellington	63638	0	60	0	60	84.8%	86.3%	86.0%	86.8%	87.3%	77.1%	84.8%
Jackson	Bridgewood Health Care Center	11515 Troost	Kansas City	64131	0	166	0	166	96.4%	96.7%	97.7%	98.2%	94.8%	93.9%	96.3%
Howell	Brooke Haven Healthcare	1410 North Kentucky Ave	West Plains	65775	0	120	0	120	54.6%	56.1%	52.1%		54.1%	56.7%	54.7%
Linn	Brookfield Health Care Center	215 E Pratt	Brookfield	64628	0	60	0	60	45.8%	53.2%	53.4%	52.6%	51.8%	51.1%	51.3%
Greene	Brookhaven Nursing & Rehab	3405 West Mt Vernon	Springfield	65802	0	90	0	90	78.8%	82.3%	80.7%	80.8%	84.5%	83.8%	81.8%
St Louis	Brooking Park	307 South Woods Mill Rd	Chesterfield	63017	0	97	0	97	56.9%		62.1%				59.5%
Chariton	Brunswick Health Care Center	721 W Harrison St	Brunswick	65236	0	60	0	60	59.2%	53.0%	53.0%	35.2%	26.5%	26.4%	42.2%
Dallas	Buffalo Prairie Center for Rehab and Healthcare	631 West Main St	Buffalo	65622	0	60	0	60	87.6%	82.3%	78.1%	83.2%	83.3%	83.8%	83.0%
Bates	Butler Rehab and Healthcare Center	416 South High St	Butler	64730	0	98	0	98	56.9%	61.2%	57.7%	59.1%	60.4%	61.9%	59.5%
Moniteau	California Care Center	1106 South Oak, Route 3	California	65018	0	60	0	60	39.5%	39.8%	45.1%	40.4%	41.6%	47.4%	42.3%
Camden	Camdenton Windsor Estates	2042 N Business Route 5	Camdenton	65020	0	82	0	82	57.1%	59.7%	59.1%	65.5%	61.6%	57.8%	60.2%
St Francois	Camelot Nursing and Rehabilitation Center	705 Grand Canyon Dr	Farmington	63640	0	97	0	97	73.9%	71.9%	72.1%	70.8%	71.9%	77.5%	73.0%
Clinton	Cameron Nursing Center	801 Euclid Ave	Cameron	64429	0	120	0	120	56.0%	53.6%	50.5%	52.5%	57.3%	56.5%	54.4%
Dunklin	Campbell Healthcare & Senior Living	17108 Us Highway 62	Campbell	63933	0	90	0	90	71.6%	70.1%	74.9%	77.4%	74.4%	68.2%	72.8%
Jackson	Carmel Hills Wellness & Rehabilitation	810 East Walnut	Independence	64050	0	194	0	194	75.9%	78.5%	82.7%	80.0%	78.9%	81.4%	79.6%
Cass	Carnegie Village Rehabilitation and Heal Care Center, LLC	105 Bernard Drive	Belton	64012	0	78	0	78	88.2%	90.1%	94.5%	93.3%	94.0%	90.7%	91.8%
Buchanan	Carriage Square Rehab and Healthcare Center	4009 Gene Field Rd	St Joseph	64506	0	130	0	130	63.9%	66.4%	65.4%	67.4%	67.7%	74.1%	67.5%
St Louis City	Carrie Elligson Gietner Health Care Center	5000 South Broadway	St Louis	63111	0	130	0	130	59.3%	61.5%	60.4%	60.8%	57.9%	58.9%	59.8%
Carroll	Carroll House	307 Grand	Carrollton	64633	0	63	0	63	34.5%	32.6%	61.2%	78.4%	75.6%	75.8%	59.7%
Jasper	Carthage Health And Rehabilitation Cent	1901 Buena Vista Ave	Carthage	64836	0	120	0	120	95.4%	91.2%	94.1%	92.6%	90.9%	90.4%	92.5%
Barry	Cassville Health Center for Rehab and Healthcare	1300 County Farm Rd	Cassville	65625	0	60	0	60	78.5%	73.0%	77.4%	75.5%	71.1%	78.6%	75.7%
Phelps	Cedar Pointe	1800 White Columns Dr	Rolla	65401	0	102	0	102	70.2%	71.8%	72.1%	67.9%	65.2%	63.6%	68.5%
Butler	Cedargate Healthcare	2350 Kanell Blvd	Poplar Bluff	63901	0	108	0	108	46.6%	48.1%	48.8%	52.7%	49.0%	50.4%	49.3%
Scott	Chaffee Nursing Center	12273 State Highway 77	Chaffee	63740	0	71	0	71	81.9%	84.1%	84.3%	83.9%	85.7%	83.6%	83.9%
Chariton	Chariton Park Health Care Center	902 Manor Dr	Salisbury	65281	0	120	0	120	92.2%	94.7%	96.0%	96.4%	94.6%	94.0%	94.7%
Mississippi	Charleston Manor (Closed 6/15/2024)	1220 East Marshall	Charleston	63834	0	0	0	0	24.2%	22.6%	15.1%				20.7%

Printed by the Certificate of Need Program in cooperation with the Division of Regulation and Licensure. (An empty field signifies "no information" either because the facility recently opened, is closed, or did not submit a report for the quarter. See facility name fo special notes.)

\*ALL licensed beds as of March 31, 2025

\*\*info based on October - December 2023 DRL Survey

Last printing:

Thursday, May 15, 2025

\*\*\*\*\*info based on July - September 2024 DRL Survey \*\*\*\*\*info based on October - December 2024 DRL

Survey



<sup>\*\*\*</sup>info based on January - March 2024 DRL Survey

<sup>\*\*\*\*</sup>info based on April - June 2024 DRL Survey

County	Facility Name	Address	City	Zip	CON APP	<u>Lie</u> SNF	censed Be	ds* TOTAL	4th Qtr 2023	1st Qtr 2024 %***	2nd Qtr 2024 %****	3rd Qtr 2024 %*****	4th Qtr 2024 %******	1st Qtr 2025 %******	Average 6 Qtrs
Cape Girardeau	Chateau Girardeau	3120 Independence St	Cape Girardeau	63703	0	75	0	75	75.4%	74.3%	72.7%	68.4%	71.0%	67.4%	71.5%
St Louis	Chestnut Rehab and Nursing	10954 Kennerly Rd	St Louis	63128	0	167	0	167	59.1%	56.2%	55.0%	59.7%	59.1%	54.5%	57.3%
St Louis	Christian Extended Care & Rehabilitation	11160 Village North Dr	St Louis	63136	0	60	0	60	80.6%	81.5%	81.5%	87.7%	75.5%	86.9%	82.3%
Polk	Citizens Memorial Health Care Facility	1218 W Locus St	Bolivar	65613	0	111	0	111	89.8%	90.1%	90.6%	89.3%	87.5%	86.6%	89.0%
Jackson	Clara Manor Nursing Home	3621 Warwick Blvd	Kansas City	64111	0	90	0	90	97.8%	97.0%	96.6%	98.6%	97.9%	98.6%	97.8%
Shelby	Clarence Care Center	111 East St	Clarence	63437	0	60	0	60	55.0%	54.4%	54.2%	52.4%	54.4%	58.4%	54.8%
Clark	Clark County Nursing Home	1260 N Johnson St	Kahoka	63445	0	103	0	103	57.6%	57.0%	58.0%	57.7%	59.8%	54.9%	57.5%
Wayne	Clark's Mountain Nursing Center	2100 Barnes	Piedmont	63957	0	91	0	91	58.1%	63.6%	46.6%	64.9%	59.1%	66.0%	59.7%
Madison	Claru Deville Nursing Center	105 Spruce St	Fredericktown	63645	0	90	0	90	76.1%	75.8%	76.4%	80.6%	82.3%	82.5%	79.0%
Scott	Clearview Nursing Center	430 Salcedo Rd	Sikeston	63801	0	98	0	98	52.3%	51.1%	56.3%	67.3%	63.7%	68.3%	59.8%
Henry	Clinton Healthcare And Rehabilitation Center	1009 East Ohio	Clinton	64735	0	120	0	120	56.7%	57.3%	57.2%	56.4%	59.2%	59.2%	57.7%
Dallas	Colonial Springs Healthcare Center	750 W Cooper St	Buffalo	65622	0	134	0	134	82.8%	81.6%	82.5%	81.1%	83.1%	83.5%	82.4%
Boone	Columbia Manor Health & Rehabilitation	2012 Nifong Blvd	Columbia	65201	40	52	0	52	78.3%	74.9%	73.7%	71.3%	72.7%	70.5%	73.6%
Boone	Columbia Post Acute	3535 Berrywood Drive	Columbia	65201	0	70	0	70	93.3%	95.6%	91.9%	92.4%	89.5%	93.4%	92.7%
Jasper	Communities of Wildwood Ranch	3222 South John Duffy Drive	Joplin	64804	0	120	0	120	90.1%	88.5%	88.0%	89.8%	89.0%	88.3%	88.9%
St Francois	Community Manor	783 Weber Rd	Farmington	63640	0	99	0	99	95.5%	96.9%	97.5%	96.6%	96.9%	86.7%	95.0%
Cedar	Community Springs Healthcare Facility	400 East Hospital Rd	El Dorado Springs	64744	0	120	0	120	53.8%	52.9%	54.0%	57.9%	60.8%	60.3%	56.6%
Webster	Copper Rock Healthcare	712 Copper Rock Drive	Rogersville	65742	0	90	0	90	87.3%	80.8%	78.1%	75.6%			80.5%
St Charles	Cottages of Lake St. Louis	2885 Technology Dr.	Lake St. Louis	63367	0	60	0	60	90.1%	92.5%	91.5%	92.2%	93.9%	90.5%	91.8%
New Madrid	Cotton Point Living Center	609 South Railroad St	Matthews	63867	0	98	0	98	57.8%	57.4%	58.7%	58.5%	56.0%	55.0%	57.2%
Lewis	Country Aire Retirement Center	18540 State Highway 16	Lewistown	63452	0	60	0	60	63.7%	64.6%	67.1%	74.1%	46.3%	60.4%	62.7%
Johnson	Country Club Rehab and Healthcare Center	503 Regent Dr	Warrensburg	64093	0	73	0	73	88.2%	90.5%	85.8%	85.7%	83.9%	86.2%	86.7%
St Francois	Country Meadows	1301 N St Joe Dr	Park Hills	63601	0	72	0	72	86.7%	83.0%	86.8%	86.5%	90.0%	85.2%	86.4%
Pike	Country View Nursing	2106 West Main St	Bowling Green	63334	0	60	0	60	70.7%		74.8%	69.8%	68.4%	68.8%	70.5%
Greene	Cox Medical Centers Meyer Orthopedic and Rehabilitation Hospital	3535 S. National Ave	Springfield	65807	0	28	0	28	66.7%	68.4%	65.9%	58.2%	26.4%		57.1%
St Louis	Crescent Care (CON APPROVED 9/21/05)	12440, 12435, 12486 Devine Drive	St. Louis	63146	264	0	0	0							0.0%
Harrison	Crestview Home	1313 South 25th St	Bethany	64424	0	92	0	92	52.6%	50.6%	46.1%	41.2%	41.7%	42.9%	45.9%
St Louis	Crestwood Health Care Center, LLC	11400 Mehl Ave	Florissant	63033	0	150	0	150	94.7%	92.2%	92.2%	93.4%	90.1%	92.4%	92.5%
St Louis	Creve Coeur Manor	1127 Timber Run Dr	St Louis	63146	0	149	0	149	44.4%	43.7%	45.9%	47.6%	48.0%	46.9%	46.1%
Stoddard	Crowley Ridge Care Center	1204 North Outer Rd	Dexter	63841	0	90	0	90	56.8%	48.7%	48.5%	50.2%	52.1%	55.4%	52.0%
Cass	Crown Rehab and Healthcare Center	3001 East Elm	Harrisonville	64701	0	118	0	118	76.3%	75.9%	72.3%	72.5%	74.9%	81.9%	75.6%

Printed by the Certificate of Need Program in cooperation with the Division of Regulation and Licensure. (An empty field signifies "no information" either because the facility recently opened, is closed, or did not submit a report for the quarter. See facility name fo special notes.)

\*ALL licensed beds as of March 31, 2025

Survey

\*\*info based on October - December 2023 DRL Survey

Last printing:

Thursday, May 15, 2025

\*\*\*\*\*info based on July - September 2024 DRL Survey
\*\*\*\*\*info based on October - December 2024 DRL

Based on available beds

Page 4 of 18

<sup>\*\*\*</sup>info based on January - March 2024 DRL Survey

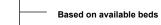
<sup>\*\*\*\*</sup>info based on April - June 2024 DRL Survey

County	Facility Name	Address	City	Zip	CON APP	<u>Li</u> SNF	icensed Be	eds* TOTAL	4th Qtr 2023 %**	1st Qtr 2024 %***	2nd Qtr 2024 %****	3rd Qtr 2024 %*****	4th Qtr 2024 %*****	1st Qtr 2025 %******	Average 6 Qtrs
Jefferson	Crystal Oaks	1500 Calvary Church Rd	Festus	63028	0	131	0	131	93.0%	91.3%	91.6%	90.8%	94.5%	95.2%	92.7%
Crawford	Cuba Manor, Inc	210 Eldon Dr	Cuba	65453	0	90	0	90	65.7%	62.0%	60.6%	61.1%	62.6%	63.4%	62.6%
Ripley	Current River Nursing Center, Inc	1015 North Grand Ave	Doniphan	63935	0	120	0	120	31.3%	33.7%	36.1%	36.6%	35.2%	37.6%	35.1%
Stoddard	Cypress Point - Skilled Nursing By Americare	801 Bailiff Dr	Dexter	63841	0	79	0	79	82.9%	85.0%	84.8%	88.0%	85.9%	80.6%	84.6%
Daviess	Daviess County Nursing And Rehabilitation	1337 West Grand	Gallatin	64640	0	97	0	97	50.8%	52.2%	53.8%	55.6%	55.4%	57.5%	54.2%
Scott	Daybreak Nursing Center (Re-opened 12/1/22)	410 H Rd	Sikeston	63801	0	70	0	70	90.2%	89.3%	88.5%	91.3%	89.4%	89.8%	89.8%
St Louis City	Delhaven Manor	5460 Delmar Blvd	St Louis	63112	0	156	0	156	35.5%	38.7%	40.4%	39.7%	43.6%	50.6%	41.4%
St Louis	Delmar Gardens North	4401 Parker Rd	Black Jack	63033	0	240	0	240	59.3%	67.7%	66.5%	69.2%	69.7%	70.8%	67.2%
St Louis	Delmar Gardens Of Chesterfield	14855 North Outer 40 Rd	Chesterfield	63017	0	237	0	237	70.8%	73.5%	70.4%	71.7%	71.7%	70.8%	71.5%
St Louis	Delmar Gardens Of Creve Coeur	850 Country Manor Ln	Creve Coeur	63141	0	148	0	148	67.9%	70.6%	69.7%	66.6%	62.3%	60.3%	66.3%
St Louis	Delmar Gardens Of Meramec Valley	1 Arbor Terrace	Fenton	63026	0	190	0	190	85.4%	84.0%	83.8%	85.0%	85.6%	84.3%	84.7%
St Charles	Delmar Gardens of O'Fallon	7068 South Outer 364	O'Fallon	63368	0	240	0	240	69.6%	69.9%	69.8%	70.5%	72.6%	70.9%	70.5%
St Louis	Delmar Gardens On The Green	15197 Clayton Rd	Chesterfield	63017	0	180	0	180	55.9%	54.6%	55.3%	54.0%	52.4%	51.5%	53.9%
St Louis	Delmar Gardens South	5300 Butler Hill Rd	St Louis	63128	0	250	0	250	87.8%	91.2%	91.4%	94.4%	95.6%	96.2%	92.8%
St Louis	Delmar Gardens West	13550 South Outer 40 Rd	Town And Country	63017	0	321	0	321	57.3%	60.6%	60.1%	55.6%	55.1%	56.2%	57.5%
New Madrid	Delta South Nursing and Rehabilitation	640 Colonel George E Day Parkway	Sikeston	63801	0	60	0	60	78.9%	85.1%	86.2%	84.6%	85.9%	72.2%	82.2%
Pulaski	Dixon Nursing & Rehab	403 East 10th St	Dixon	65459	0	60	0	60	61.7%	55.9%	50.8%	53.2%	54.0%	51.7%	54.6%
Pettis	E W Thompson Health & Rehabilitation Center	975 Mitchell Road	Sedalia	65301	0	66	0	66	94.8%	95.8%	91.9%	88.4%	86.8%	89.7%	91.1%
St Louis City	Eagles Nest Nursing Home (CON App. 9/12/22)	4101 North Grand Blvd	St. Louis	63107	40	0	0	0							0.0%
Grundy	Eastview Manor Care Center	1622 East 28th St	Trenton	64683	0	90	0	90	94.0%	93.7%	94.0%	96.2%	88.6%	90.2%	92.8%
Jackson	Edgewood Manor Health Care Center	11900 Jessica Ln	Raytown	64138	0	91	0	91	73.1%	69.7%	84.5%	83.9%	75.1%	84.6%	78.5%
Miller	Eldon Nursing & Rehab	1001 E North St	Eldon	65026	0	90	0	90	70.9%	71.0%	71.0%	69.7%	73.6%	70.8%	71.2%
St Louis	Elizabeth House	12284 Depaul Dr	Bridgeton	63044	0	36	0	36	82.6%		84.7%	82.8%	74.3%	76.7%	80.3%
St Louis	Ellisville Rehabilitation and Nursing	322 Old State Rd	Ellisville	63021	0	210	0	210	53.3%	51.2%	50.6%	53.1%	56.5%	62.6%	54.5%
Lincoln	Elsberry Missouri Health Care Center	1827 Highway B	Elsberry	63343	0	56	0	56	94.3%	96.9%	93.9%	96.4%	98.9%	94.4%	95.8%
St Louis	Estates of Hidden Lake, The (38 SNF be CON App 3/2/20)	11728 Hidden Lake Dr	St Louis	63138	0	67	0	67	64.4%	66.5%		79.2%	71.8%	76.8%	71.8%
Perry	Estates of Perryville, LLC, The	430 N West St	Perryville	63775	0	156	0	156	61.8%	67.1%	73.0%	75.9%		74.8%	70.5%
St Louis	Estates of Spanish Lake, The	610 Prigge Rd	St Louis	63138	0	150	0	150			81.1%	84.8%			83.0%
St Louis	Estates of St Louis, LLC, The	2115 Kappel Dr	St Louis	63136	0	94	0	94	88.9%	89.1%	88.3%	81.8%		78.1%	85.3%
Pettis	Fair View Health Care Center	1714 West 16th St	Sedalia	65301	0	75	0	75	69.0%	70.5%	74.3%	71.7%	66.7%	73.2%	70.9%

Printed by the Certificate of Need Program in cooperation with the Division of Regulation and Licensure. (An empty field signifies "no information" either because the facility recently opened, is closed, or did not submit a report for the quarter. See facility name fo special notes.)

\*ALL licensed beds as of March 31, 2025

\*\*\*\*\*info based on July - September 2024 DRL Survey \*\*\*\*\*info based on October - December 2024 DRL Survey



<sup>\*\*</sup>info based on October - December 2023 DRL Survey

<sup>\*\*\*</sup>info based on January - March 2024 DRL Survey

<sup>\*\*\*\*</sup>info based on April - June 2024 DRL Survey

County	Facility Name	Address	City	Zip	CON APP	<u>Lic</u> SNF	censed Be	ds* TOTAL	4th Qtr 2023 %**	1st Qtr 2024 %***	2nd Qtr 2024 %****	3rd Qtr 2024 %****	4th Qtr 2024 %*****	1st Qtr 2025 %******	Average 6 Qtrs
St Louis	Fairmont on Clayton	7920 Clayton Rd	Richmond Heights	63117	0	0	90	90	83.3%	75.6%	85.6%	87.8%	85.6%	86.7%	84.1%
St Francois	Farmington Nursing Center (Approved 11/06/2017)	1212 Weber Road	Farmington	63640	65	0	0	0							0.0%
St Francois	Farmington Presbyterian Manor	500 Cayce St	Farmington	63640	0	90	0	90	69.2%	69.8%	74.3%	71.7%	75.8%	73.5%	72.4%
Jefferson	Festus Manor	627 Westwood Dr S	Festus	63028	0	150	0	150	74.6%	78.7%	78.7%	88.1%	53.7%	4.4%	63.2%
St Louis	Fieser Nursing Center	404 Main St	Fenton	63026	0	60	0	60	67.2%	66.3%	66.7%	67.8%	63.9%	57.3%	64.9%
St Louis	Florissant Valley Health & Rehabilitation Center	1200 Graham Rd	Florissant	63031	0	98	0	98	85.1%	80.2%	85.2%	79.9%	79.5%	75.6%	80.9%
Taney	Forsyth Care Center	477 Coy Blvd	Forsyth	65653	0	120	0	120	69.2%	64.2%	66.4%	64.4%	64.5%	67.9%	66.1%
Cape Girardeau	Fountainbleau Lodge	2001 North Kingshighway	Cape Girardeau	63701	0	33	0	33	84.3%	87.2%	82.6%	87.8%	94.8%	93.5%	88.4%
Jefferson	Fountainbleau Nursing Center	1349 Highway 61	Festus	63028	0	106	0	106	87.0%	91.9%	92.4%	91.7%	93.1%	94.9%	91.8%
Pettis	Four Seasons Living Center	2800 Hwy TT	Sedalia	65301	0	239	0	239	98.3%	97.7%	98.3%	97.5%	94.3%	94.8%	96.8%
Cass	Foxwood Springs Living Center	1500 West Foxwood Dr	Raymore	64083	0	108	0	108	80.7%	77.0%	82.7%	81.8%	84.2%	83.3%	81.6%
St Louis	Friendship Village Chesterfield	15250 Village View Drive	Chesterfield	63017	0	90	0	90	87.8%	91.8%	93.9%	91.1%	92.3%	94.0%	91.8%
St Louis	Friendship Village Sunset Hills	12651 Village Circle Drive	St Louis	63127	0	144	0	144	93.6%	92.3%	93.4%	93.0%	93.4%	93.0%	93.1%
Callaway	Fulton Manor Care Center	520 Manor Dr	Fulton	65251	0	52	0	52	72.9%	70.7%	73.0%	78.6%	77.9%	79.3%	75.4%
Callaway	Fulton Nursing & Rehab	1510 Bluff St	Fulton	65251	0	100	0	100	48.5%	45.8%	43.8%	44.9%	44.6%	51.6%	46.5%
Ozark	Gainesville Nursing	77 Medical Dr	Gainesville	65655	0	99	0	99	46.6%	45.7%	44.6%	47.5%	42.2%	43.3%	45.0%
St Charles	Garden View Care Center	700 Garden Path	O'fallon	63366	0	120	0	120	43.5%	54.8%	59.9%	61.4%	62.2%	62.3%	57.3%
St Louis	Garden View Care Center at Dougherty Ferry	13612 Big Bend Rd	Valley Park	63088	0	120	0	120	57.6%	60.8%	65.7%	67.7%	67.6%	69.4%	64.8%
St Louis	Garden View Care Center of Chesterfield	1025 Chesterfield Pointe Parkw	Chesterfield	63017	120	130	0	130	59.8%	61.2%	62.8%	66.8%	65.3%	67.5%	63.9%
Gasconade	Gasconade Manor Nursing Home	1910 Nursing Home Rd	Owensville	65066	0	79	0	79	72.2%	71.5%	76.9%	78.4%	74.3%	79.7%	75.5%
Washington	Georgian Gardens Center for Rehab and Healthcare	1 Georgian Gardens Dr	Potosi	63664	0	120	0	120	52.7%	50.5%	46.1%	55.2%	72.1%	72.6%	58.2%
New Madrid	Gideon Care Center	300 Lunbeck Ave	Gideon	63848	0	72	0	72	88.5%	89.9%	83.2%	86.4%	83.4%	85.5%	86.2%
Howard	Glasgow Gardens	100 Audsley Dr	Glasgow	65254	0	59	0	59	65.7%	72.2%	70.7%	65.0%	60.5%	59.4%	65.6%
Greene	Glendale Gardens Nursing & Rehab	3535 East Cherokee	Springfield	65809	0	120	0	120	80.3%	81.0%	79.5%	77.4%	81.0%	82.4%	80.3%
Webster	Glenwood Healthcare	851 Thoroughfare	Seymour	65746	0	60	0	60	61.6%	59.8%	61.1%	62.0%	67.6%	68.2%	63.4%
Morgan	Golden Age Living Center	404 E Third St	Stover	65078	0	61	0	61	81.1%	81.0%	81.6%	80.3%	79.7%	78.2%	80.3%
Caldwell	Golden Age Nursing Home	12498 SE Hwy 116	Braymer	64624	0	83	0	83	57.7%	53.8%	51.7%	52.7%	49.5%	47.5%	52.2%
Cass	Golden Years Center for Rehab and Healthcare	2001 Jefferson Prkwy	Harrisonville	64701	0	128	0	128	57.7%	56.9%	51.2%	51.5%	55.5%	61.0%	55.6%
Benton	Good Samaritan Care Center	403 West Main St	Cole Camp	65325	0	72	0	72	70.6%	73.5%	73.3%	69.5%	66.6%	67.3%	70.1%
Morgan	Good Shepherd Care Center	1101 West Clay Rd	Versailles	65084	0	120	0	120	41.6%	42.4%	44.9%	43.5%	45.5%	42.5%	43.4%

Printed by the Certificate of Need Program in cooperation with the Division of Regulation and Licensure. (An empty field signifies "no information" either because the facility recently opened, is closed, or did not submit a report for the quarter. See facility name fo special notes.)

\*ALL licensed beds as of March 31, 2025

Survey

\*\*info based on October - December 2023 DRL Survey

Last printing:

Thursday, May 15, 2025

\*\*\*\*\*info based on July - September 2024 DRL Survey
\*\*\*\*\*info based on October - December 2024 DRL

Based on available beds

Page 6 of 18

<sup>\*\*\*</sup>info based on January - March 2024 DRL Survey

<sup>\*\*\*\*</sup>info based on April - June 2024 DRL Survey

County	Facility Name	Address	City	Zip	CON APP	<u>Lie</u> SNF	censed Be ICF	ds* TOTAL	4th Qtr 2023 %**	1st Qtr 2024 %***	2nd Qtr 2024 %****	3rd Qtr 2024 %****	4th Qtr 2024 %******	1st Qtr 2025 %******	Average 6 Qtrs
Dade	Good Shepherd Community Care and Rehabilitation	200 West 12Th	Lockwood	65682	0	69	0	69	94.4%	91.6%	89.5%	91.6%	92.6%	90.2%	91.7%
Clinton	Gower Convalescent Center, Inc	323 South Highway 169	Gower	64454	0	82	0	82	81.6%	85.2%	87.3%	89.8%	91.0%	94.5%	88.2%
Newton	Granby House	301 South Main	Granby	64844	0	60	0	60	81.5%	81.9%	77.1%	80.7%	85.5%	86.8%	82.2%
St Louis City	Grand Manor Health Care Center	3645 Cook Ave	St Louis	63113	0	120	0	120	56.2%	72.6%	76.9%	83.5%	79.1%	77.7%	74.3%
Livingston	Grand River Health Care	118 Trenton Rd	Chillicothe	64601	0	60	0	60	43.3%	45.0%	46.9%	48.1%	45.0%	43.3%	45.3%
Clay	Grand Royale, The (Closed 7/9/24)	2900 NE Kendallwood Parkway	Gladstone	64119	0	0	0	0	74.3%	83.9%	64.5%				74.2%
Franklin	Grandview Healthcare Center	201 Grand Ave	Washington	63090	0	102	0	102	56.8%	52.6%	50.0%	46.1%	46.2%	47.8%	49.9%
Wayne	Greenville Health Care Center	117 Sycamore St	Greenville	63944	0	60	0	60	81.8%	84.9%	89.1%	86.9%	89.4%	92.9%	87.5%
Jackson	Gregory Ridge Health Care Center	7001 Cleveland Ave	Kansas City	64132	0	116	0	116	96.1%	95.6%	94.6%	92.9%	95.1%	96.4%	95.1%
Wright	Hartville Care Center	649 West Rolla St	Hartville	65667	0	60	0	60	49.9%	48.7%	51.5%	51.3%	57.5%	58.8%	52.9%
Douglas	Heart Of The Ozarks Healthcare Center	2004 Crestview St	Ava	65608	0	120	0	120	64.3%	61.8%	63.0%	65.9%	63.3%	59.5%	63.0%
Cape Girardeau	Heartland Care & Rehabilitation Center	2525 Boutin Dr	Cape Girardeau	63701	0	102	0	102	74.3%	74.2%	74.2%	76.5%	71.6%	71.4%	73.7%
Cole	Heisinger Bluffs Healthcare Western Campus	1306 West Main St	Jefferson City	65109	0	69	0	69	81.4%	82.7%	82.4%	80.5%	82.7%	82.7%	82.1%
Cole	Heisinger Bluffs Rehab and Healthcare Center	1002 West Main St	Jefferson City	65109	0	60	0	60	86.3%	85.0%	83.8%	88.8%	93.3%	91.5%	88.1%
St Louis	Heritage Care Center	4401 North Hanley Rd	St Louis	63134	0	120	0	120	91.5%	93.7%	91.7%	88.1%	89.3%	89.9%	90.7%
Boone	Heritage Hall Nursing Center	750 East Highway 22	Centralia	65240	0	60	0	60	60.8%	65.3%	71.4%	67.1%	66.1%	68.4%	66.5%
Dunklin	Heritage Nursing Center - Skilled Nursing By Americare	1802 Saint Francis St	Kennett	63857	0	72	0	72	58.1%	54.4%	48.2%	49.5%	59.1%	70.4%	56.6%
Hickory	Hermitage Nursing & Rehab	18599 First Street	Hermitage	65668	0	120	0	120	56.8%	57.4%	51.2%	53.3%	50.6%	49.9%	53.2%
Texas	Hickory Manor	209 Hickory St	Licking	65542	0	60	0	60		63.8%	70.0%	86.7%	86.7%	86.7%	78.8%
Jackson	Hidden Lake Care Center (Closed 4/11/2	11400 Hidden Lake Dr	Raytown	64133	0	0	0	0	78.3%	67.6%					73.0%
Jackson	Highland Rehabilitation & Health Care Center	904 East 68th St	Kansas City	64131	0	162	0	162	73.0%	77.4%	81.8%	83.9%	81.9%		79.6%
Caldwell	Hill Crest Manor	801 South Colby	Hamilton	64644	0	90	0	90	53.0%	53.3%	57.8%	60.6%	56.4%	68.1%	58.2%
Jefferson	Hillcrest Care Center, Inc	1108 Clarke St	Desoto	63020	0	120	0	120	66.1%	66.4%	69.2%	69.5%	69.0%	72.4%	68.8%
St Louis City	Hillside Rehab and Healthcare Center	1265 McLaran Ave	St Louis	63147	0	208	0	208	71.4%	75.7%	73.6%	69.4%	71.5%	71.5%	72.2%
Johnson	Holden Manor Health & Rehabilitation	2005 South Lexington	Holden	64040	0	52	0	52	76.0%	75.8%	71.9%	85.3%	81.2%	73.3%	77.3%
Jackson	Hope Care Center	115 East 83rd St	Kansas City	64114	0	16	0	16	88.1%	87.5%	81.3%	82.5%	89.3%	96.3%	87.5%
Texas	Houston House	1000 North Industrial Dr	Houston	65483	0	96	0	96	76.7%	77.5%	77.5%	76.5%	77.9%	77.1%	77.2%
Scott	Hunter Acres Caring Center	628 North West St	Sikeston	63801	0	120	0	120	73.3%	76.5%	75.1%	72.7%	73.5%	72.1%	73.9%
Jackson	Ignite Medical Resort Blue Springs	20511 E Trinity Place	Blue Springs	64015	0	90	0	90	94.8%	94.9%	97.1%	95.6%	95.2%	96.2%	95.6%
Jackson	Ignite Medical Resort Carondelet LLC	621 Carondelet Dr	Kansas City	64114	0	162	0	162	69.0%	69.8%	70.5%	90.6%	93.9%	90.9%	80.8%
Platte	Ignite Medical Resort Kansas City, LLC	2100 NW Barry Road	Kansas City	64154	0	90	0	90	90.1%	94.2%	91.5%	92.4%	92.5%	93.3%	92.3%

Printed by the Certificate of Need Program in cooperation with the Division of Regulation and Licensure. (An empty field signifies "no information" either because the facility recently opened, is closed, or did not submit a report for the quarter. See facility name fo special notes.)

\*ALL licensed beds as of March 31, 2025

\*\*info based on October - December 2023 DRL Survey

\*\*\*\*\*info based on July - September 2024 DRL Survey \*\*\*\*\*info based on October - December 2024 DRL Survey

Based on available beds

Page 7 of 18

<sup>\*\*\*</sup>info based on January - March 2024 DRL Survey

<sup>\*\*\*\*</sup>info based on April - June 2024 DRL Survey

County	Facility Name	Address	City	Zip	CON APP	<u>Li</u> SNF	icensed Be	eds* TOTAL	4th Qtr 2023 %**	1st Qtr 2024 %***	2nd Qtr 2024 %****	3rd Qtr 2024 %*****	4th Qtr 2024 %*****	1st Qtr 2025 %******	Average 6 Qtrs
Jackson	Ignite Medical Resort St Marys, LLC	111 Mock Ave	Blue Springs	64014	0	130	0	130	65.0%	65.7%	65.4%	65.0%	67.2%	65.8%	65.7%
St Charles	Ignite Medical Resort St. Peters (CON App 3/1/21)	38.794525,-90.592076	St. Peters	63376	91	0	0	0							0.0%
Perry	Independence Care Center Of Perry County	800 South Kingshighway	Perryville	63775	0	133	0	133	61.1%	66.0%	75.5%	70.6%	67.2%	65.9%	67.7%
Jackson	Independence Manor Care Center	1600 South Kings Highway	Independence	64055	0	99	0	99	57.0%	53.9%	53.2%	54.7%	54.0%	52.0%	54.2%
Jackson	Jackson Creek Memory Care	19400 E 40th St Court S	Independence	64057	0	0	70	70	57.5%	56.0%	59.4%		50.0%	36.2%	51.8%
Jackson	Jackson Creek Post Acute	3980 S Jackson Dr	Independence	64057	0	120	0	120	85.8%	85.5%	87.2%	88.9%	75.4%	80.8%	83.9%
Cape Girardeau	Jackson Manor	710 Broadridge Dr	Jackson	63755	0	90	0	90	72.9%	73.1%	74.5%	73.9%	72.1%	69.9%	72.7%
Greene	James River Nursing and Rehabilitation	3550 East Battlefield	Springfield	65809	0	120	0	120	84.5%			87.0%	83.3%	82.5%	84.3%
Jackson	Jeanne Jugan Center	8745 James A Reed Rd	Kansas City	64138	0	26	26	52	90.4%	90.4%	92.9%	98.1%	98.6%	89.7%	93.4%
Cole	Jefferson City Manor Care Center	1720 Vieth Dr	Jefferson City	65109	0	102	0	102	71.3%	64.9%	66.5%	72.1%	67.7%	62.2%	67.5%
Cole	Jefferson City Nursing and Rehabilitation Center, LLC	1221 Southgate Lane	Jefferson City	65109	0	120	0	120	75.7%	73.6%	70.8%	73.6%	69.8%	67.7%	71.9%
Jackson	Jefferson Health Care	615 SW Oldham Parkway	Lees Summit	64081	0	120	0	120	42.1%	40.6%	50.2%	58.7%	58.8%	56.6%	51.2%
Jackson	John Knox Village Care Center	600 NW Pryor Rd	Lees Summit	64081	0	408	0	408	25.8%	26.2%	25.6%	28.2%	28.1%	28.2%	27.0%
Johnson	Johnson County Care Center	122 East Market St	Warrensburg	64093	0	0	87	87	86.1%	88.5%	91.8%	84.2%	82.4%	83.0%	86.0%
Jasper	Joplin Gardens	2810 South Jackson Ave	Joplin	64804	0	92	0	92	68.8%	69.3%	68.1%	68.6%		76.0%	70.1%
Newton	Joplin Health And Rehabilitation Center	2218 West 32Nd St	Joplin	64804	0	120	0	120	90.0%	90.0%	88.6%	89.6%	90.2%	86.9%	89.2%
Clay	JP Advance Care, LLC (CON App. 5/1/23	724 NE 9th Terrace	Kansas City	64118	150	0	0	0							0.0%
Texas	Kabul Nursing Homes, Inc	1101 Ozark Ave	Cabool	65689	0	99	0	99	39.6%	46.3%	46.4%	40.4%	42.5%	45.4%	43.4%
Cooper	Katy Manor	205 Prospect	Pilot Grove	65276	0	60	0	60	83.7%	91.9%	88.7%	84.9%	83.9%	87.9%	86.8%
Audrain	King's Daughters Home, The	620 West Boulevard St	Mexico	65265	0	0	39	39	99.1%	98.0%	98.0%	97.6%	92.4%	92.7%	96.2%
Callaway	Kingdom Care Senior Living LLC	811 Center St	Fulton	65251	0	36	0	36	80.0%	72.4%	73.7%	73.1%	73.2%	70.9%	73.9%
Jackson	Kingswood	10000 Wornall Rd	Kansas City	64114	0	86	0	86	69.7%	69.2%		72.8%	73.2%	73.8%	71.7%
Adair	Kirksville Manor Care Center	1705 East Laharpe	Kirksville	63501	0	132	0	132	45.8%	45.4%	41.9%	38.1%	37.8%	35.6%	40.8%
Knox	Knox County Nursing Home District	55774 State Highway 6	Edina	63537	0	60	0	60	64.2%	63.9%	64.5%	66.4%	66.2%	65.3%	65.1%
Lewis	La Belle Manor Care Center	1002 Central	Labelle	63447	0	94	0	94	47.0%	46.6%	45.3%	46.5%	41.6%	38.9%	44.3%
Macon	La Plata Nursing Home	100 Old Stagecoach Rd	La Plata	63549	0	52	0	52	83.3%	80.2%	80.7%	77.6%	80.6%	80.7%	80.5%
Barry	Lacoba Homes, Inc	850 Hwy 60	Monett	65708	0	79	0	79	61.6%	62.0%	70.7%	68.2%	66.2%	58.4%	64.5%
Camden	Lake Regional Health Systems	54 Hospital Dr	Osage Beach	65065	0	16	0	16	40.2%	40.9%	44.1%	48.2%	40.4%	43.5%	42.9%
Cedar	Lake Stockton Healthcare Facility	1523 3rd Road	Stockton	65785	0	90	0	90	93.6%	94.5%	92.8%	92.2%	93.3%	89.6%	92.7%
Cooper	Lakeview Health Care & Rehabilitation Center	1450 Ashley Rd	Boonville	65233	0	60	19	79	48.0%	45.0%	47.6%	50.6%	52.7%	55.6%	49.9%
St Louis	Lakeview Post Acute	1201 Garden Plaza Dr	Florissant	63033	0	120	0	120	88.0%	73.2%		55.9%	77.6%	73.0%	72.8%

Printed by the Certificate of Need Program in cooperation with the Division of Regulation and Licensure. (An empty field signifies "no information" either because the facility recently opened, is closed, or did not submit a report for the quarter. See facility name fo special notes.)

\*ALL licensed beds as of March 31, 2025

Survey

\*\*info based on October - December 2023 DRL Survey

Last printing:

Thursday, May 15, 2025

\*\*\*\*\*info based on July - September 2024 DRL Survey
\*\*\*\*\*info based on October - December 2024 DRL

Based on available beds

<sup>\*\*\*</sup>info based on January - March 2024 DRL Survey

<sup>\*\*\*\*</sup>info based on April - June 2024 DRL Survey

County	Facility Name	Address	City	Zip	CON APP	<u>Lic</u> SNF	ensed Be ICF	ds* TOTAL	4th Qtr 2023 %**	1st Qtr 2024 %***	2nd Qtr 2024 %****	3rd Qtr 2024 %*****	4th Qtr 2024 %******	1st Qtr 2025 %******	Average 6 Qtrs
St Louis City	Lansdowne Village	4624 Lansdowne Ave	St Louis	63116	0	145	0	145	85.1%	82.5%	84.0%	82.8%	82.7%	84.6%	83.6%
Morgan	Laurie Care Center	610 Hwy O	Laurie	65038	0	108	0	108	38.3%	42.9%	43.7%	41.7%	38.3%	40.2%	40.8%
Andrew	LaVerna Manor Health & Rehabiliation	904 Hall Ave	Savannah	64485	0	120	0	120	47.5%	50.0%	50.0%	47.6%	45.7%	62.1%	50.5%
Lawrence	Lawrence County Manor	915 Carl Allen St	Mt Vernon	65712	0	90	0	90	70.5%	73.3%	75.3%	75.8%	74.3%	74.6%	74.0%
Ray	Lawson Manor & Rehab	210 West 8Th Terrace	Lawson	64062	0	60	0	60	74.3%	67.9%	68.7%	74.2%	74.4%	72.4%	72.0%
Laclede	Lebanon North Nursing & Rehab	596 Morton Rd	Lebanon	65536	0	180	0	180	37.5%	37.3%	36.4%	9.2%	34.2%	38.0%	32.1%
Laclede	Lebanon South Nursing & Rehab	514 West Fremont Rd	Lebanon	65536	0	116	0	116	67.5%	57.7%	61.6%	65.6%	63.9%	62.4%	63.1%
Jackson	Lee's Summit Place	1501 Southwest Third St	Lees Summit	64081	0	60	0	60	33.9%	36.8%	41.7%	53.7%	55.8%	73.1%	49.1%
Saline	Legendary Nursing & Rehabilitation, LLC	809 East Gordon St	Marshall	65340	0	92	0	92	38.4%	40.2%	38.2%	40.1%	38.0%	36.3%	38.5%
St Louis	Lemay Nursing	9353 South Broadway	St Louis	63125	0	60	0	60	80.9%	76.5%	77.0%	78.4%	78.6%	78.4%	78.3%
Boone	Lenoir Health Care Center	3850 Cartwright Lane	Columbia	65201	0	100	0	100	64.2%	59.0%	60.4%	59.9%	60.3%	59.7%	60.6%
Marion	Levering Regional Health Care Center (Closed 6/28/24)	1734 Market St	Hannibal	63401	0	0	0	0	94.1%	93.5%	67.0%				84.9%
St Charles	Lewis and Clark Gardens	1221 Boones Lick Rd	Saint Charles	63301	0	142	0	142	57.5%	57.9%	60.0%	58.6%	58.0%	55.3%	57.9%
Lewis	Lewis County Nursing Home District	17528 State Highway 81 N	Canton	63435	0	120	0	120	41.8%	42.4%	40.5%	37.5%	39.1%	37.0%	39.7%
Clay	Liberty Health and Wellness (Closed 3/21/25)	2201 Glenn Hendren Dr	Liberty	64068	0	0	0	0	70.4%	69.0%	71.5%	78.0%	79.5%		73.7%
St Louis	Life Care Center of Bridgeton	12145 Bridgeton Square Dr	Bridgeton	63044	0	91	0	91	77.2%		78.9%	81.1%	84.2%	90.7%	82.4%
Linn	Life Care Center Of Brookfield	315 Hunt St	Brookfield	64628	0	120	0	120	64.5%	74.9%	70.4%	73.2%	74.2%	67.5%	70.8%
Cape Girardeau	Life Care Center of Cape Girardeau	365 S Broadview St	Cape Girardeau	63703	0	120	0	120	88.0%	90.2%		84.7%	54.6%	82.2%	79.9%
Carroll	Life Care Center of Carrollton	300 Life Care Lane	Carrollton	64633	0	120	0	120	50.4%	49.0%	53.3%	50.6%	47.9%	47.6%	49.8%
Jackson	Life Care Center of Grandview	6301 East 125th St	Grandview	64030	0	172	0	172	70.3%	69.2%	66.9%	62.1%	54.9%	59.8%	63.9%
St Louis City	Life Care Center of Saint Louis	3520 Chouteau Ave	St Louis	63103	0	100	0	100	84.3%	86.8%	92.1%	89.2%	86.8%	93.0%	88.7%
Franklin	Life Care Center of Sullivan	875 Dunsford Dr	Sullivan	63080	0	120	0	120	60.8%	60.0%	59.6%	58.4%	57.8%	58.8%	59.2%
Pulaski	Life Care Center of Waynesville	700 Birch Ln	Waynesville	65583	0	120	0	120	58.0%	59.5%		63.2%	62.6%	68.2%	62.3%
Benton	Lincoln Community Care Center	205 Timberline Dr	Lincoln	65338	0	66	0	66	75.8%	77.4%	77.1%	77.0%	72.5%	74.0%	75.6%
Lincoln	Lincoln County Nursing & Rehab	1145 East Cherry St	Troy	63379	0	90	0	90	79.3%	78.6%		72.9%	75.3%	73.0%	75.8%
Clay	Linden Woods Village	2901 NE 72nd Street	Gladstone	64119	0	40	0	40	91.0%	90.9%	90.0%	90.4%	94.5%	92.4%	91.5%
Saline	Living Center, The	2506 Linden Tree Parkway	Marshall	65340	0	99	0	99	64.8%	66.1%	63.0%	71.6%	66.2%	68.1%	66.6%
Buchanan	Living Community of St Joseph	1202 Heartland Rd	St Joseph	64506	0	96	0	96	92.4%	92.8%	90.2%	89.6%	88.5%	90.0%	90.6%
Livingston	Livingston Manor Care Center	939 E Birch Dr	Chillicothe	64601	0	94	0	94	37.4%	31.2%	31.3%	31.9%	34.8%	33.5%	33.4%
Macon	Loch Haven	701 Sunset Hills Dr	Macon	63552	0	100	0	100	40.8%	32.3%	67.2%	68.4%	69.8%	69.8%	54.4%
Marion	Luther Manor Retirement & Nursing Center	3170 Highway 61 North	Hannibal	63401	0	64	0	64	83.3%	86.4%	84.8%	84.7%	95.3%		86.9%
St Louis	Lutheran Convalescent Home	723 South Laclede Station Rd	Webster Groves	63119	0	286	0	286	52.9%	56.2%	49.2%	46.2%	44.1%	44.9%	48.9%

Printed by the Certificate of Need Program in cooperation with the Division of Regulation and Licensure. (An empty field signifies "no information" either because the facility recently opened, is closed, or did not submit a report for the quarter. See facility name fo special notes.)

\*ALL licensed beds as of March 31, 2025

\*\*info based on October - December 2023 DRL Survey

Last printing:

Thursday, May 15, 2025

\*\*\*\*\*info based on July - September 2024 DRL Survey
\*\*\*\*\*info based on October - December 2024 DRL

Survey



<sup>\*\*\*</sup>info based on January - March 2024 DRL Survey

<sup>\*\*\*\*</sup>info based on April - June 2024 DRL Survey

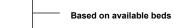
County	Facility Name	Address	City	Zip	CON APP	<u>Li</u>	censed Be	ds* TOTAL	4th Qtr 2023 %**	1st Qtr 2024 %***	2nd Qtr 2024 %****	3rd Qtr 2024 %*****	4th Qtr 2024 %******	1st Qtr 2025 %******	Average 6 Qtrs
Cape Girardeau	Lutheran Home, The	2825 Bloomfield Rd	Cape Girardeau	63703	0	274	0	274	60.4%	63.7%	62.6%	62.6%	65.9%	63.2%	63.1%
Lafayette	Lutheran Nursing Home	202 S West St	Concordia	64020	0	113	0	113	40.0%	51.3%	54.2%	58.0%	61.4%	63.2%	54.7%
St Charles	Lutheran Senior Services at Breeze Park	600 Breeze Park Dr	St Charles	63304	0	81	0	81	69.0%	57.9%	58.1%	54.7%	56.8%	58.1%	59.1%
St Louis	Lutheran Senior Services at Meramec Bluffs	50 Meramec Trail Dr	Ballwin	63021	0	68	0	68	46.5%	45.8%	37.2%	32.0%	68.9%	78.8%	47.4%
Macon	Macon Health Care Center	29612 Kellogg Ave	Macon	63552	0	120	0	120	36.9%	38.7%	40.6%	42.4%	41.6%	30.3%	38.4%
Madison	Madison Medical Center	611 West Main St	Fredericktown	63645	0	0	99	99	57.0%	55.0%	53.2%	50.6%	55.6%	59.0%	54.9%
Greene	Magnolia Square Nursing and Rehab	1502 West Edgewood	Springfield	65807	0	120	0	120	80.3%	85.3%		83.8%	82.5%	79.6%	82.3%
St Louis	Manchester Rehab and Healthcare Center	312 Solley Dr	Ballwin	63021	0	137	0	137	32.2%	33.9%	34.6%	36.0%	42.5%	49.8%	38.1%
Greene	Manor at Elfindale, The	1707 West Elfindale St	Springfield	65807	0	100	0	100	91.8%	90.3%	94.2%	90.7%	93.7%	93.3%	92.3%
St Louis	Manor Grove, Incorporated	711 South Kirkwood Rd	Kirkwood	63122	0	117	0	117	83.3%	73.4%	72.5%	77.3%	71.7%	71.5%	75.0%
Butler	Manor, The	2071 Barron Rd	Poplar Bluff	63901	0	90	0	90	65.9%	72.3%	76.0%	73.4%	74.5%	73.5%	72.6%
Pike	Maple Grove Lodge	2407 Kentucky St	Louisiana	63353	0	90	0	90	58.6%	61.3%	62.8%	63.5%	63.5%	59.8%	61.6%
Jefferson	Maple Grove Wellness & Rehabilitation	560 Corisande Hills Rd	Fenton	63026	0	144	0	144	62.5%	63.0%	63.9%	60.4%	52.8%	53.7%	59.4%
Marion	Maple Lawn Nursing Home	1410 West Line St	Palmyra	63461	0	110	0	110	47.4%	47.8%	53.6%	53.5%	56.2%	59.3%	53.0%
Greene	Maples Health and Rehabilitation, The	610 West Sunset St	Springfield	65807	15	120	0	120	77.6%	77.9%	79.6%	79.8%	77.1%	78.7%	78.4%
Greene	Maranatha Village, Inc	233 East Norton Rd	Springfield	65803	0	120	0	120	80.1%	78.6%	74.2%	80.5%	83.0%	84.1%	80.1%
St Louis	Mari De Villa Retirement Center, Inc	13900 Clayton Rd	Town and Country	63017	0	224	0	224	35.9%	37.1%	35.9%	36.5%	39.0%	35.3%	36.6%
Maries	Maries Manor	174 Ballpark Rd	Vienna	65582	0	98	0	98	56.7%	57.8%	61.7%	59.9%		58.2%	58.9%
St Louis	Mark Twain Nursing	11988 Mark Twain Lane	Bridgeton	63044	0	120	0	120	58.3%	63.5%	61.5%	66.4%	59.2%		61.8%
Webster	Marshfield Care Center For Rehab and Healthcare	800 South White Oak	Marshfield	65706	0	74	0	74	64.6%	64.8%	63.6%	69.1%	64.9%	66.0%	65.5%
St Louis	Mary Culver Home, The	221 West Washington Ave	Kirkwood	63122	0	0	28	28	77.0%	62.0%	61.5%	55.5%	48.6%	52.7%	59.6%
St Louis	Mary, Queen And Mother Center	7601 Watson Rd	Shrewsbury	63119	0	230	0	230	47.1%	46.2%	40.5%	38.5%	41.1%	41.1%	42.4%
St Louis	Marymount Manor	313 Augustine Rd	Eureka	63025	0	174	0	174	45.8%	46.1%	43.8%	44.1%	45.6%	42.0%	44.6%
Nodaway	Maryville Living Center	524 North Laura	Maryville	64468	0	105	0	105	48.9%	49.2%	55.7%	52.9%	53.8%	47.0%	51.3%
St Louis	Mason Pointe Care Center	13190 South Outer 40 Road	Chesterfield	63017	0	127	0	127	33.0%	39.5%	36.3%	36.4%	35.8%	44.1%	36.9%
Jackson	Maywood Terrace Living Center	10300 East Truman Rd	Independence	64052	0	89	0	89	51.4%	53.2%	48.4%	43.8%	42.7%	41.8%	46.9%
St Charles	McClay Senior Care	3801 McClay Rd	St. Peters	63376	0	60	0	60	83.7%	85.6%	83.7%	83.8%	83.1%	80.6%	83.4%
Clay	McCrite Plaza at Briarcliff Skilled Facility	1301 NW Tullison Road	Kansas City	64116	0	56	0	56	74.0%	78.8%	80.1%	78.6%	76.6%	78.6%	77.8%
McDonald	McDonald County Living Center	1000 Patterson St	Anderson	64831	0	96	0	96	62.1%	62.1%	63.1%	60.9%	58.2%	59.1%	60.9%
St Louis	McKnight Place Assisted Living and Memory Care	Three McKnight Place	St Louis	63124	0	55	0	55	76.7%	71.8%	74.4%	80.0%	82.7%	82.0%	77.9%
St Louis	McKnight Place Extended Care	Two McKnight PI	St Louis	63124	0	70	0	70	85.0%	84.6%	80.9%	84.5%	81.5%	80.7%	82.9%

Printed by the Certificate of Need Program in cooperation with the Division of Regulation and Licensure. (An empty field signifies "no information" either because the facility recently opened, is closed, or did not submit a report for the quarter. See facility name fo special notes.)

\*ALL licensed beds as of March 31, 2025

\*\*info based on October - December 2023 DRL Survey

\*\*\*\*\*info based on July - September 2024 DRL Survey \*\*\*\*\*info based on October - December 2024 DRL Survey



Page 10 of 18

<sup>\*\*\*</sup>info based on January - March 2024 DRL Survey

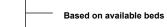
<sup>\*\*\*\*</sup>info based on April - June 2024 DRL Survey

County	Facility Name	Address	City	Zip	CON APP	<u>Lic</u> SNF	censed Be	ds* TOTAL	4th Qtr 2023	1st Qtr 2024 %***	2nd Qtr 2024 %****	3rd Qtr 2024 %****	4th Qtr 2024 %*****	1st Qtr 2025 %******	Average 6 Qtrs
Cass	Meadow View Health & Rehabilitation	2203 East Mechanic St	Harrisonville	64701	60	120	0	120	75.4%	76.7%	74.1%	73.4%	79.3%	77.8%	76.1%
Bates	Medicalodges Butler	103 East Nursery	Butler	64730	0	105	0	105	63.3%	59.0%	62.4%	65.4%	63.0%	63.3%	62.7%
Newton	Medicalodges Neosho	400 Lyon Dr	Neosho	64850	0	114	0	114	46.6%	47.5%	45.0%	46.3%		45.3%	46.2%
Vernon	Medicalodges Nevada	1210 W Ashland St	Nevada	64772	0	100	0	100	43.4%	42.9%	28.7%	39.6%	42.5%	39.7%	39.5%
Stoddard	Memory Lane of Dexter (Re-opened 4/1/	415 S Catalpa St	Dexter	63841	0	73	0	73	74.2%	78.4%	84.5%	77.6%	88.8%	83.5%	81.2%
Crawford	Meramec Nursing	940 Mattox Dr	Sullivan	63080	0	60	0	60	78.5%	79.4%	74.4%	76.8%	76.6%	73.3%	76.5%
Lafayette	Meyer Care Center	1201 West 19Th St	Higginsville	64037	0	56	0	56	89.7%	91.6%	91.0%	92.5%	86.5%	86.4%	89.6%
Sullivan	Milan Health Care Center	52435 Infirmary Rd	Milan	63556	0	100	0	100	91.8%	94.1%	91.7%	93.9%	94.0%	94.2%	93.3%
Miller	Miller County Care and Rehabilitation Center	1157 Highway 17	Tuscumbia	65082	0	86	0	86	74.8%	74.4%	72.7%	74.7%	73.6%	67.5%	73.0%
Moniteau	Moniteau Care Center (Closed 12/13/23)	200 South Gerhart	California	65018	0	0	0	0							0.0%
Marion	Monroe City Manor Care Center	1010 Highway 24 & 36 East	Monroe City	63456	0	60	0	60	91.6%	92.4%	95.4%	88.8%	89.7%	84.3%	90.4%
Monroe	Monroe Manor	200 South St	Paris	65275	0	119	0	119	59.7%	59.4%	63.8%	58.0%	58.6%	63.2%	60.4%
Jackson	Monterey Park Rehabilitation & Health Care Center	4600 Little Blue Parkway	Independence	64057	0	122	0	122	74.6%	74.8%	78.7%		76.0%	79.9%	76.8%
Cape Girardeau	Monticello House	1115 K Land Dr	Jackson	63755	0	105	0	105	38.1%	39.0%	37.9%	39.3%	48.0%	40.8%	40.5%
Vernon	Moore-Few Care Center	901 South Adams	Nevada	64772	0	108	0	108	52.3%	47.9%	39.3%	38.9%	41.6%	44.4%	44.1%
Livingston	Morningside Center	1702 Morningside Dr	Chillicothe	64601	0	60	0	60	87.9%	91.2%	89.2%	90.7%	91.0%	91.0%	90.1%
St Louis	Mother of Good Counsel Home	6825 Natural Bridge Rd	St Louis	63121	0	114	0	114	62.1%	60.7%	62.9%	62.0%	59.6%	59.7%	61.2%
St Charles	Mount Carmel Senior Living - St Charles, LLC	723 First Capitol Dr	St Charles	63301	0	110	0	110	82.2%	83.1%	79.1%	82.9%	86.2%	84.7%	83.1%
Howell	Mountain View Healthcare	1211 North Ash St	Mountain View	65548	0	105	0	105	62.5%	60.5%	61.0%	56.1%	57.9%	60.2%	59.7%
Lawrence	Mt. Vernon Nursing	1425 South Landrum	Mt Vernon	65712	0	60	0	60	76.5%	78.2%	75.4%	73.2%	72.2%	69.0%	74.1%
Jackson	Myers Nursing & Convalescent Center	2315 Walrond Ave	Kansas City	64127	0	0	84	84	81.3%	79.7%	80.7%	82.6%	87.7%	91.5%	83.9%
Vernon	Nathan Richard Health Care Center	700 East Highland Ave	Nevada	64772	0	68	0	68	89.6%	86.7%	94.5%	90.0%	84.6%	82.1%	87.9%
St Louis	Nazareth Living Center	#2 Nazareth Lane	St Louis	63129	0	121	0	121	73.4%	80.4%	78.3%	76.1%	85.0%	79.9%	78.8%
Greene	Neighborhoods at Quail Creek, The	1514 West Lark	Springfield	65810	0	120	0	120	76.9%	77.9%	77.5%	78.5%	74.9%	75.7%	76.9%
Boone	Neighborhoods Rehabilitation & Skilled Nursing By Tigerplace, The	3003 Falling Leaf Court	Columbia	65201	0	120	0	120	73.1%	76.5%	74.0%	76.7%	75.1%	76.3%	75.3%
Franklin	New Haven Care Center	9503 Highway 100	New Haven	63068	0	90	0	90	72.3%	62.6%	70.4%	74.8%	74.8%	77.3%	72.0%
New Madrid	New Madrid Living Center	1050 Dawson Rd	New Madrid	63869	0	112	0	112	54.2%	53.3%	52.1%	53.0%	54.3%	54.1%	53.5%
Clay	New Mark Rehab and Healthcare Center	11221 North Nashua Dr	Kansas City	64155	0	199	0	199	57.3%	53.4%	51.5%	54.9%	67.3%	73.8%	59.7%
St Francois	NHC Healthcare, Desloge	801 Brim St	Desloge	63601	0	120	0	120	45.0%	1.5%	51.8%	50.0%	1.8%		30.0%
Newton	NHC Healthcare, Joplin	2700 East 34th St	Joplin	65804	0	124	0	124	53.6%	54.5%	56.6%	55.1%	63.8%	64.2%	57.9%
Dunklin	NHC Healthcare, Kennett	1120 Falcon	Kennett	63857	0	170	0	170	53.4%	50.2%	52.3%	54.5%	53.7%	53.7%	53.0%

Printed by the Certificate of Need Program in cooperation with the Division of Regulation and Licensure. (An empty field signifies "no information" either because the facility recently opened, is closed, or did not submit a report for the quarter. See facility name fo special notes.)

\*ALL licensed beds as of March 31, 2025

\*\*\*\*\*info based on July - September 2024 DRL Survey \*\*\*\*\*info based on October - December 2024 DRL Survey



<sup>\*\*\*</sup>info based on January - March 2024 DRL Survey

<sup>\*\*\*\*</sup>info based on April - June 2024 DRL Survey

County	Facility Name	Address	City	Zip	CON APP	<u>Li</u> SNF	icensed Be	eds* TOTAL	4th Qtr 2023 %**	1st Qtr 2024 %***	2nd Qtr 2024 %****	3rd Qtr 2024 %****	4th Qtr 2024 %*****	1st Qtr 2025 %******	Average 6 Qtrs
St Louis	NHC Healthcare, Maryland Heights	2920 Fee Fee Rd	Maryland Heights	63043	0	220	0	220	88.6%	88.0%	86.8%	87.1%	87.9%	88.8%	87.9%
St Charles	NHC Healthcare, St Charles	35 Sugar Maple Lane	St Charles	63303	0	120	0	120	72.3%	74.3%	76.7%	74.2%	74.6%	74.0%	74.4%
Howell	NHC Healthcare, West Plains	211 Davis Dr	West Plains	65775	0	114	0	114	60.5%	56.4%	57.4%	57.3%	56.9%	53.6%	57.0%
Clinton	NICK'S HEALTH CARE CENTER, L.L.C.	253 East Highway 116	Plattsburg	64477	0	70	0	70	86.6%	90.9%	95.6%	98.5%	96.9%	95.0%	93.9%
Christian	Nixa Nursing & Rehab	1104 N Main St	Nixa	65714	0	82	0	82	85.5%	80.0%	79.7%	86.4%	93.0%	93.1%	86.3%
Nodaway	Nodaway Healthcare	22371 State Highway 46	Maryville	64468	0	60	0	60	53.2%	53.8%	57.3%	60.9%	60.6%	59.0%	57.5%
St Louis	Normandy Nursing Center	7301 Saint Charles Rock Rd	St Louis	63133	0	116	0	116	75.4%	80.9%	81.2%	83.0%	84.8%	82.7%	81.3%
Clay	Norterre	2555 Norterre Circle	Liberty	64068	0	60	0	60	92.4%	89.9%	91.6%	93.6%	94.8%	92.0%	92.4%
Randolph	North Village Park	2041 Silva Lane	Moberly	65270	0	184	0	184	95.7%	95.8%	93.7%	96.3%	96.8%	95.7%	95.7%
Clay	Northland Rehabilitation & Health Care Center	4301 NE Parvin Road	Kansas City	64117	0	118	0	118	81.2%	82.9%	82.1%	85.8%	82.5%	85.1%	83.3%
St Louis City	Northview Village (Closed 12/17/23)	2415 North Kingshighway	St Louis	63113	0	0	0	0							0.0%
Polk	Northwood Hills Care Center	800 North Arthur St	Humansville	65674	0	120	0	120	71.5%	72.1%	76.4%	75.6%	75.6%	75.0%	74.4%
St Louis	Oak Knoll Skilled Nursing & Rehabilitatio Center	37 N Clark Ave	Ferguson	63135	0	72	0	72	95.0%	89.0%	90.0%	90.7%	85.1%	81.0%	88.5%
St Louis City	Oak Park Care Center	6637 Berthold Ave	St Louis	63139	0	120	0	120	70.0%	72.5%		71.9%	71.9%	71.6%	71.6%
Butler	Oakdale Care Center	2702 Debbie Ln	Poplar Bluff	63901	0	70	0	70	94.2%	96.4%	90.1%	81.2%	83.8%	92.4%	89.7%
Clinton	Oakridge of Plattsburg	205 East Clay Ave	Plattsburg	64477	0	60	0	60	89.7%	90.5%	89.3%	90.5%	92.6%	90.9%	90.6%
Lafayette	Odessa Health Care Center, LLC	609 Golf St	Odessa	64076	0	60	0	60	62.0%	75.9%	82.1%	85.7%	85.7%	86.8%	79.7%
Holt	Oregon Care Center	501 Monroe	Oregon	64473	0	60	0	60	65.7%	73.0%	77.4%	79.5%	78.2%	69.4%	73.9%
Camden	Osage Beach Rehabilitation and Health Care Center	844 Passover Rd	Osage Beach	65065	0	94	0	94	77.6%	78.3%	77.7%	76.2%	76.2%	78.7%	77.4%
Christian	Ozark Nursing & Care Center	1486 North Riverside Rd	Ozark	65721	0	93	0	93	57.0%	56.5%	73.2%		71.0%	72.0%	65.0%
Camden	Ozark Rehabilitation & Health Care Cent	1083 Ozark Care Dr	Osage Beach	65065	0	60	0	60	82.6%	75.1%	70.2%	67.1%	70.4%	70.5%	72.7%
Christian	Ozark Riverview Manor	1200 West Hall St	Ozark	65721	0	90	0	90	70.2%	70.6%	64.0%	66.8%	79.0%	85.6%	72.7%
Lawrence	Ozarks Methodist Manor, The	205 South College	Marionville	65705	0	78	0	78	72.9%	74.0%	73.3%	74.6%	75.5%	76.2%	74.4%
Franklin	Pacific Care Center	105 South Sixth St	Pacific	63069	0	120	0	120	42.3%	42.7%	47.8%	44.0%	44.5%	42.6%	44.0%
St Louis	Parc Provence	605 Coeur De Ville Dr	St Louis	63141	0	140	0	140	82.9%	86.2%	87.0%	82.6%	82.7%	79.4%	83.5%
Nodaway	Parkdale Manor Health & Rehabilitation	814 West South Ave	Maryville	64468	0	86	0	86	25.6%	26.8%	26.8%	26.5%	27.8%	32.8%	27.7%
St Charles	Parklane Care and Rehabilitation Center (Closed 10/14/23)	401 Mar-Le Dr	Wentzville	63385	0	0	0	0							0.0%
Boone	Parkside Manor	1201 Hunt Ave	Columbia	65202	0	120	0	120	60.4%	59.3%	55.9%	58.3%	57.9%	60.9%	58.8%
Polk	Parkview Health Care Facility	119 West Forest	Bolivar	65613	0	78	0	78	92.2%	91.8%	92.0%	88.7%	87.7%	91.3%	90.6%
Jackson	Parkview Healthcare	128 North Hardesty	Kansas City	64123	0	120	0	120	72.3%	83.9%	97.5%	88.0%	88.3%	90.0%	86.6%
Jackson	Parkway Health Care Center	2323 Swope Prkwy	Kansas City	64130	0	97	0	97	88.0%	90.5%	91.5%	88.1%	50.6%	51.0%	76.6%

Printed by the Certificate of Need Program in cooperation with the Division of Regulation and Licensure. (An empty field signifies "no information" either because the facility recently opened, is closed, or did not submit a report for the quarter. See facility name fo special notes.)

\*ALL licensed beds as of March 31, 2025

Survey

\*\*info based on October - December 2023 DRL Survey

\*\*\*\*\*info based on July - September 2024 DRL Survey \*\*\*\*\*info based on October - December 2024 DRL

Based on available beds

Page 12 of 18

<sup>\*\*\*</sup>info based on January - March 2024 DRL Survey

<sup>\*\*\*\*</sup>info based on April - June 2024 DRL Survey

County	Facility Name	Address	City	Zip	CON APP	<u>Lic</u> SNF	censed Be	eds* TOTAL	4th Qtr 2023 %**	1st Qtr 2024 %***	2nd Qtr 2024 %****	3rd Qtr 2024 %*****	4th Qtr 2024	1st Qtr 2025 %******	Average 6 Qtrs
St Louis	Parkwood Skilled Nursing and Rehabilitation Center	3201 Parkwood Lane	Maryland Heights	63043	0	130	0	130	53.3%	53.1%	52.4%	51.8%	52.1%	52.8%	52.6%
St Louis	Peace Haven Association	12630 Rott Road	St. Louis	63127	0	0	42	42	46.1%	52.1%	48.1%	47.6%	42.6%	42.7%	46.5%
Mercer	Pearl's II Eden For Elders	611 North College	Princeton	64673	0	60	0	60	65.7%	67.5%	64.5%	68.3%	67.8%	65.1%	66.5%
Pemiscot	Pemiscot County Memorial Hospital	Highway 61 and Reed St	Hayti	63851	0	66	0	66	24.3%	19.3%	16.3%	21.6%	33.3%	32.4%	24.5%
Phelps	Phelps Health	1000 W Tenth St	Rolla	65401	0	20	0	20	42.4%	41.4%	38.6%	38.8%	40.5%	44.1%	41.0%
St Louis	Pillars of North County Health & Rehabilitation Center, The	13700 Old Halls Ferry Rd	Florissant	63033	0	120	0	120	60.3%	48.3%	47.9%	51.5%	50.7%	52.9%	52.0%
Audrain	Pin Oaks Living Center	1525 West Monroe St	Mexico	65265	0	124	0	124	58.9%	60.9%	56.2%	55.5%	56.9%	65.3%	58.9%
Gentry	Pine View Manor, Inc	307 North Pineview St	Stanberry	64489	0	70	0	70	72.4%	76.6%	79.6%	77.4%	78.3%	73.9%	76.4%
Chariton	Pioneer Skilled Nursing Center	1500 South Kansas Ave	Marceline	64658	0	96	0	96	56.4%	54.8%	50.2%	55.7%	60.0%	56.0%	55.5%
Cass	Pleasant Hill Health and Rehabilitation Center	1300 Broadway	Pleasant Hill	64080	0	90	0	90	84.5%	86.0%	88.3%	90.9%	91.0%	85.2%	87.7%
Clay	Pleasant Valley Manor Care Center	6814 Sobbie Rd	Liberty	64068	0	102	0	102	67.6%	67.3%	61.5%	61.2%	59.6%	63.4%	63.4%
Atchison	Pleasant View	470 Rainbow Dr	Rock Port	64482	0	60	0	60	74.7%	77.0%	79.1%	76.7%	84.3%	83.7%	79.2%
Taney	Point Lookout Nursing & Rehab	11103 Historic Highway 165	Hollister	65672	0	130	0	130	67.7%	66.7%	65.3%	68.1%	70.6%	71.8%	68.4%
Buchanan	Polaris Health & Wellness of Abbey Woo (Closed 12/07/23)	5026 Faraon St	St Joseph	64506	0	0	0	0							0.0%
New Madrid	Portageville Health Care Center	290 West State Hwy 162	Portageville	63873	0	60	0	60	91.3%	90.0%	92.6%	88.3%	88.2%	94.7%	90.8%
Washington	Potosi Manor	307 S Hwy 21	Potosi	63664	0	90	0	90	64.4%	68.4%	66.1%	64.9%	70.3%	70.5%	67.4%
Stoddard	Prairie View Skilled Nursing (Re-Opened 1/23/24)	606 West Missouri St	Bloomfield	63825	0	60	0	60			57.3%	66.8%	70.2%	72.5%	66.7%
Putnam	Putnam County Care Center	1814 Oak St	Unionville	63565	0	60	0	60	81.3%	85.6%	87.7%	92.6%	93.8%	94.3%	89.2%
Stoddard	Puxico Nursing & Rehabilitation Center	540 North Hwy 51	Puxico	63960	0	60	0	60	56.1%	55.8%	57.7%	52.6%	60.0%	58.0%	56.7%
Dekalb	Quail Run Health Care Center	1405 West Grand Ave	Cameron	64429	0	84	0	84	59.2%	62.4%	64.1%	66.4%	67.0%	64.7%	64.0%
St Louis	Quarters at Des Peres, The	13230 Manchester Rd	Des Peres	63131	0	147	0	147	72.7%	73.3%	70.0%	81.8%	79.6%	75.5%	75.5%
Jackson	Raintree Village (Opened 3/19/25)	1501 SW Arborwalk Blvd	Lee's Summit	64082	0	0	40	40							0.0%
St Louis	Rancho Rehab and Healthcare Center	615 Rancho Lane	Florissant	63031	0	120	0	120	79.2%	78.0%	75.6%	73.0%	73.0%	69.2%	74.7%
Cape Girardeau	Ratliff Care Center	717 North Sprigg	Cape Girardeau	63701	0	46	0	46	88.6%	83.5%	88.0%	87.1%		82.6%	86.0%
Morgan	Redbud Village (CON App. 1/08/2024)	626 N Monroe St	Versailles	65084	24	0	0	0							0.0%
Jackson	Rehab of Kansas City South	8033 Holmes	Kansas City	64131	0	100	0	100	85.2%	82.7%	82.2%	84.4%	88.6%	88.3%	85.2%
Greene	Republic Nursing & Rehab	901 East Highway 174	Republic	65738	0	127	0	127	80.9%	71.1%	71.9%	83.7%	86.5%	85.2%	79.9%
Pettis	Rest Haven Health Care Center	1800 South Ingram	Sedalia	65301	0	86	0	86	48.8%	54.9%	58.4%	71.6%	72.0%	63.5%	61.5%
Pulaski	Richland Care Center, Inc	400 Tri-County Lane	Richland	65556	0	86	0	86	39.4%	37.8%	35.5%		35.8%	36.9%	37.1%
Johnson	Ridge Crest Nursing Center	706 South Mitchell	Warrensburg	64093	0	120	0	120	32.4%	34.2%	38.8%	39.8%	37.7%	36.7%	36.6%

Printed by the Certificate of Need Program in cooperation with the Division of Regulation and Licensure. (An empty field signifies "no information" either because the facility recently opened, is closed, or did not submit a report for the quarter. See facility name fo special notes.)

\*ALL licensed beds as of March 31, 2025

Survey

\*\*info based on October - December 2023 DRL Survey

\*\*\*\*\*info based on July - September 2024 DRL Survey \*\*\*\*\*info based on October - December 2024 DRL

Based on available beds

<sup>\*\*\*</sup>info based on January - March 2024 DRL Survey

<sup>\*\*\*\*</sup>info based on April - June 2024 DRL Survey

County	Facility Name	Address	City	Zip	CON APP	<u>Lic</u> SNF	censed Be	ds* TOTAL	4th Qtr 2023 %**	1st Qtr 2024 %***	2nd Qtr 2024 %****	3rd Qtr 2024 %****	4th Qtr 2024 %*****	1st Qtr 2025 %******	Average 6 Qtrs
Dunklin	Ridgeview Living Community (Closed 5/21/2024)	500 Barrett Dr	Malden	63863	0	0	0	0	19.1%	19.7%	10.0%				16.3%
Cole	River City Living Community	3038 West Truman Blvd	Jefferson City	65109	0	87	0	87	60.2%	59.6%	60.9%	58.9%	60.2%	46.0%	57.7%
St Louis	River Crossing Rehab and Healthcare Center	11278 Schuetz Rd	St Louis	63146	0	120	0	120	73.3%	79.4%	71.4%	65.5%	68.8%	78.0%	72.7%
Pemiscot	River Oaks Care Center	1001 North Walnut	Steele	63877	0	90	0	90	76.8%	79.2%	77.8%	81.8%	78.9%	69.7%	77.4%
Lafayette	Riverbend Heights Health & Rehabilitatio	1221 South Hwy 13	Lexington	64067	0	154	0	154	63.6%	57.9%	58.7%	57.5%	55.2%	55.4%	58.1%
Cooper	Riverdell Care Center	1121 11th St	Boonville	65233	0	60	0	60	86.9%	85.3%	83.7%	82.3%	78.7%	81.0%	83.0%
Platte	Riverside Nursing & Rehabilitation Cente LLC	4700 NW Cliffview Dr	Riverside	64150	0	180	0	180	58.4%	61.1%	60.6%	60.9%	58.7%	58.1%	59.6%
Ste Genevieve	Riverview at the Park Care and Rehabilitation Center	1100 Progress Parkway	Ste Genevieve	63670	0	120	0	120	85.6%	82.7%	79.0%	78.5%	82.2%	86.0%	82.3%
Callaway	Riverview Nursing Center	10303 State Rd C	Mokane	65059	0	60	0	60	57.2%	55.3%	61.4%	63.2%	67.4%	65.4%	61.6%
Carter	Riverways Manor	403 Watercress Rd	Van Buren	63965	0	60	0	60	71.0%	71.8%	72.9%	72.0%	70.1%	72.3%	71.7%
Barry	Roaring River Health and Rehabilitation	812 Old Exeter Rd	Cassville	65625	0	90	0	90	70.5%	67.1%	68.6%	64.8%	65.3%	63.4%	66.6%
Shannon	Rock Point Nursing Center	8477 North Street	Birch Tree	65438	0	86	0	86	81.5%	79.8%	79.7%	81.8%	82.8%	79.3%	80.8%
Wright	Rocky Ridge Manor	3111 Highway A	Mansfield	65704	0	65	0	65	49.0%	52.0%	60.8%	62.7%	69.6%	74.9%	61.5%
Phelps	Rolla Presbyterian Manor	1200 Homelife Plaza	Rolla	65401	0	30	0	30	73.5%	66.8%	86.2%	82.5%	72.6%	71.3%	75.5%
Jackson	Rosewood Rehab and Healthcare Cente	1415-1515 West White Oak	Independence	64050	0	300	0	300	86.3%	85.5%	85.6%	90.9%	87.9%	87.8%	87.3%
St Louis City	Sage Nursing & Rehab	3421 Gasconade St	St Louis	63118	0	120	0	120	60.4%	62.7%	61.6%	59.3%	61.6%	68.1%	62.2%
Dent	Salem Care Center	1203 North Jackson	Salem	65560	0	60	0	60	71.7%	71.7%	71.8%	79.7%	76.7%	75.1%	74.4%
Dent	Salem Memorial District Hospital	35629 Highway 72 North	Salem	65560	0	18	0	18	92.2%	97.0%	94.7%	96.6%	91.1%	93.8%	94.2%
Shelby	Salt River Community Care	142 Shelby Plaza Rd	Shelbina	63468	0	120	0	120	52.8%		48.4%	51.0%	49.2%	50.0%	50.3%
Jasper	Sarcoxie Health Care Center	1505 Miner	Sarcoxie	64862	0	40	0	40	75.3%	80.7%	76.6%	84.1%	79.6%	75.0%	78.6%
Jefferson	Scenic Nursing and Rehabilitation Cente LLC	1333 Scenic Dr	Herculaneum	63048	0	189	0	189	85.4%	85.2%	86.7%	85.8%	85.5%	83.2%	85.3%
Schuyler	Schuyler County Nursing Home District	1306 US Highway 63	Queen City	63561	0	60	0	60	60.9%	73.5%	71.6%	74.5%	71.8%	71.3%	70.6%
Scotland	Scotland County Nursing Home District (CON App. 2/3/25)	434 East Sigler Ave	Memphis	63555	68	0	0	0							0.0%
Jackson	Seasons Rehab and Healthcare Center	15600 Woods Chapel Rd	Kansas City	64139	0	78	0	78	97.1%	92.8%	96.2%	97.9%	99.2%	98.5%	97.0%
Dunklin	Senath South Health Care Center (Close 10/8/24)	300 East Hornbeck St	Senath	63876	0	0	0	0	90.7%	87.7%	88.4%	58.8%			81.3%
Newton	Seneca Nursing	914 Chickesaw St	Seneca	64865	0	80	0	80	64.0%	58.8%	58.8%	64.0%	55.0%	74.0%	62.4%
Dent	Seville Care Center	35625 Highway 72	Salem	65560	0	90	0	90	45.6%	46.8%	53.0%	55.9%	59.0%	57.0%	52.9%
Oregon	Shady Oaks Healthcare Center	335 Business Route 63	Thayer	65791	0	120	0	120	48.7%	53.6%	54.8%	51.7%	57.0%	57.5%	53.9%
Taney	Shepherd Of The Hills Living Center	996 State Highway 248	Branson	65616	0	100	0	100	75.2%	76.5%	68.9%	67.8%	74.7%	81.3%	74.1%
St Louis	Sherbrooke Village	4005 Ripa Ave	St Louis	63125	0	149	0	149	50.6%	53.9%	56.3%		55.4%	64.4%	56.1%

Printed by the Certificate of Need Program in cooperation with the Division of Regulation and Licensure. (An empty field signifies "no information" either because the facility recently opened, is closed, or did not submit a report for the quarter. See facility name fo special notes.)

\*ALL licensed beds as of March 31, 2025

Survey

\*\*info based on October - December 2023 DRL Survey

\*\*\*\*\*info based on July - September 2024 DRL Survey \*\*\*\*\*info based on October - December 2024 DRL

Based on available beds

<sup>\*\*\*</sup>info based on January - March 2024 DRL Survey

<sup>\*\*\*\*</sup>info based on April - June 2024 DRL Survey

County	Facility Name	Address	City	Zip	CON APP	<u>Lie</u> SNF	censed Be	ds* TOTAL	4th Qtr 2023 %**	1st Qtr 2024 %***	2nd Qtr 2024 %****	3rd Qtr 2024 %*****	4th Qtr 2024 %*****	1st Qtr 2025 %******	Average 6 Qtrs
Ray	Shirkey Nursing & Rehabilitation Center	804 Wollard Blvd	Richmond	64085	0	197	0	197	46.7%	44.7%	43.7%	43.5%	44.4%	43.2%	44.4%
Scott	Sikeston Convalescent Center	103 Kennedy Dr	Sikeston	63801	0	120	0	120	57.7%	58.4%	58.8%	54.4%	53.2%	59.6%	57.0%
Lincoln	Silex Community Care	111 Duncan Mansion Rd	Silex	63377	0	60	0	60	83.4%	79.7%	78.0%	82.2%	87.9%	87.7%	83.1%
Phelps	Silverstone Place	2735 Eagleston Dr	Rolla	65401	0	110	0	110	69.5%	73.3%	77.0%	71.8%	76.4%	76.9%	74.1%
Greene	Sonshine Manor (Closed 8/8/24)	300 South Cottonwood Ave	Republic	65738	0	0	0	0	56.6%	57.7%	55.8%				56.7%
Jefferson	South County Nursing Home, Inc	1101 West Outer 21 Rd	Arnold	63010	0	153	0	153	46.7%	51.3%	51.4%	52.4%	55.2%	54.3%	51.9%
Boone	South Hampton Place	4700 Brandon Woods	Columbia	65203	0	100	0	100	64.2%	49.5%	62.6%	66.4%			60.7%
St Francois	Southbrook Nursing Center (Opened 12/5/22)	1101 Hazel Ln	Farmington	63640	0	104	0	104	78.7%	83.3%	84.4%	86.8%	85.0%	86.7%	84.2%
Pemiscot	Southgate Living Center	500 Truman Blvd	Caruthersville	63830	0	94	0	94	73.5%	70.6%	74.4%	73.0%	74.2%	66.7%	72.1%
Greene	Spring Valley Health & Rehabilitation Center	2915 S Fremont	Springfield	65804	0	194	0	194	79.7%	75.9%	75.9%	77.8%	82.1%	79.6%	78.5%
Greene	Springfield Rehabilitation & Health Care Center	2800 S Fort Ave	Springfield	65807	0	146	0	146	81.9%	78.8%	80.0%	80.7%	80.5%	79.9%	80.3%
Greene	Springfield Skilled Care Center	2401 W Grand St	Springfield	65802	0	120	0	120	93.8%	88.4%	89.5%	90.8%	87.8%	84.3%	89.1%
Greene	Springfield Villa	1100 East Montclair	Springfield	65807	0	146	0	146	64.4%	62.4%	63.9%	69.2%	73.5%	78.5%	68.7%
St Louis	SSM Depaul Health Center - Anna House	12284 Depaul Dr	Bridgeton	63044	0	69	0	69	98.2%		91.8%	94.0%	86.8%	85.0%	90.6%
St Louis	St Agnes Home	10341 Manchester Rd	Kirkwood	63122	0	0	150	150	55.9%	60.9%	63.1%	65.5%	63.0%	65.6%	62.3%
Montgomery	St Andrew's at New Florence	515 Picnic St	New Florence	63363	0	87	0	87	57.0%			60.2%			58.6%
Franklin	St Clair Nursing Center	1035 Plaza Court North	St Clair	63077	0	79	0	79	68.0%	72.3%	69.2%	59.8%	69.5%	72.3%	68.5%
Miller	St Elizabeth Care Center	649 South Walnut	St Elizabeth	65075	0	63	0	63	83.2%	92.3%	91.2%	92.1%	91.2%	86.0%	89.3%
St Francois	St Francois Manor	1180 Old Jackson Rd	Farmington	63640	0	118	0	118	60.5%	59.8%	62.5%	67.3%	67.8%	68.7%	64.4%
Phelps	St James Living Center	415 Sidney St	St James	65559	0	90	0	90	56.7%	57.8%	54.9%	51.9%	50.5%	53.1%	54.1%
St Francois	St Joe Manor	10 Lake Dr	Bonne Terre	63628	0	145	0	145	96.2%	97.6%	98.2%	95.5%	95.9%	97.2%	96.8%
St Louis	St Johns Place	3333 Brown Rd	St Louis	63114	0	94	0	94	52.1%	48.1%	50.2%	54.1%	55.8%	59.9%	53.4%
Buchanan	St Joseph Chateau	811 North 9th St	St Joseph	64501	0	69	0	69	91.1%	91.0%	92.6%	95.8%	98.2%	95.9%	94.1%
Buchanan	St Joseph Manor Health & Rehabilitation	1317 North 36th St	St Joseph	64506	0	110	0	110	57.2%	63.8%	59.4%	56.4%	56.1%	51.0%	57.3%
Jasper	St Luke's Nursing and Rehabilitation	1220 East Fairview Ave	Carthage	64836	0	95	0	95	78.4%	83.9%	81.1%	80.9%	81.4%	77.6%	80.5%
St Louis	St Sophia Health & Rehabilitation Center	936 Charbonier Rd	Florissant	63031	0	240	0	240	71.1%	71.3%	72.2%	69.7%	68.6%	66.3%	69.9%
St Louis	St. Andrew's at Francis Place	400 Summerville Blvd	Eureka	63025	0	106	0	106	97.4%	96.5%	93.7%	89.5%	86.6%	75.6%	89.9%
Ste Genevieve	St. Genevieve Nursing	1010 Ste Genevieve Dr	Ste Genevieve	63670	0	90	0	90	58.6%	60.6%	61.2%	59.3%	58.8%	59.9%	59.7%
St Louis City	St. Louis Altenheim (CON App. 11/10/22)	5408 South Broadway	St. Louis	63111	71	48	0	48	92.7%	89.1%	91.6%	89.6%	90.9%	93.7%	91.2%
St Charles	St. Peters Post Acute	5400 Executive Centre Pkwy	St Peters	63376	0	130	0	130	89.1%	88.8%	90.9%	89.0%	85.5%	87.7%	88.5%
St Charles	St. Peters Rehab and Healthcare Center	230 Spencer Rd	St Peters	63376	0	96	0	96	82.7%	77.5%	82.6%	84.3%	90.4%	90.6%	84.7%
Crawford	Steelville Senior Living	311 North Spring St	Steelville	65565	0	72	0	72	64.7%	66.8%	57.9%	74.9%	59.7%	59.5%	63.9%

Printed by the Certificate of Need Program in cooperation with the Division of Regulation and Licensure. (An empty field signifies "no information" either because the facility recently opened, is closed, or did not submit a report for the quarter. See facility name fo special notes.)

\*ALL licensed beds as of March 31, 2025

Survey

\*\*info based on October - December 2023 DRL Survey

\*\*\*\*\*info based on July - September 2024 DRL Survey
\*\*\*\*\*info based on October - December 2024 DRL

Based on available beds

Page 15 of 18

<sup>\*\*\*</sup>info based on January - March 2024 DRL Survey

<sup>\*\*\*\*</sup>info based on April - June 2024 DRL Survey

County	Facility Name	Address	City	Zip	CON APP	<u>Lic</u> SNF	censed Be	ds* TOTAL	4th Qtr 2023 %**	1st Qtr 2024 %***	2nd Qtr 2024 %****	3rd Qtr 2024 %*****	4th Qtr 2024 %******	1st Qtr 2025 %******	Average 6 Qtrs
Cole	Stonebridge Adams Street	1024 Adams St	Jefferson City	65101	0	120	0	120	45.7%	46.1%	46.4%	44.5%	44.2%	41.7%	44.8%
Livingston	Stonebridge Chillicothe	2601 Fair St	Chillicothe	64601	0	75	0	75	82.0%	83.9%	85.3%	80.6%	77.4%	77.8%	81.2%
Jefferson	Stonebridge Desoto	1550 Villas Dr	Desoto	63020	0	56	0	56	93.7%	85.2%	87.3%	86.7%	88.8%	89.8%	88.6%
St Louis	Stonebridge Florissant	6768 North Highway 67	Florissant	63034	0	120	0	120	71.3%	72.5%	68.6%	67.3%	64.2%	59.6%	67.3%
Gasconade	Stonebridge Hermann	1800 Wein St	Hermann	65041	18	118	0	118	49.6%	51.0%	53.7%	51.8%	49.2%	54.2%	51.6%
Miller	Stonebridge Lake Ozark	872 College Blvd	Osage Beach	65065	0	66	0	66	80.8%	86.2%	79.7%	81.7%	89.9%	88.5%	84.4%
Bollinger	Stonebridge Marble Hill	702 Highway 34 West	Marble Hill	63764	0	98	0	98	70.8%	81.3%	83.0%	82.7%	76.0%	75.3%	78.2%
St Louis	Stonebridge Maryland Heights	2963 Doddridge Ave	Maryland Heights	63043	0	223	0	223	65.1%	66.2%	65.9%	62.5%	62.8%	64.0%	64.4%
Cole	Stonebridge Oak Tree	3108 West Truman Blvd	Jefferson City	65109	0	42	0	42	67.2%	67.1%	66.6%	70.4%	71.7%	71.1%	69.0%
Gasconade	Stonebridge Owensville	1016 W Highway 28	Owensville	65066	0	131	0	131	58.8%	59.1%	56.1%	59.2%	60.8%	63.9%	59.6%
Cole	Stonebridge Villa Marie	1030 Edmonds St	Jefferson City	65109	0	120	0	120	47.4%	47.5%	48.9%	53.1%	55.6%	58.3%	51.8%
Osage	Stonebridge Westphalia	1899 Highway 63	Westphalia	65085	0	64	0	64	74.3%	82.2%	79.5%	77.5%	83.2%	82.3%	79.8%
Iron	Stonecrest Healthcare	2 Highway Y	Viburnum	65566	0	60	0	60	74.5%	95.5%	95.0%	88.6%	88.9%	89.4%	88.6%
Greene	Strafford Care Center	505 West Evergreen	Strafford	65757	0	78	0	78	93.2%	87.0%	89.7%	92.3%		76.9%	87.9%
Boone	Stuart House, LLC The	117 South Hickman	Centralia	65240	0	0	27	27	75.1%	69.4%	75.2%	73.5%	71.3%	62.5%	71.2%
Jackson	Summit, The	3660 Summit	Kansas City	64111	0	64	0	64	87.1%	88.8%	90.9%	94.5%	90.9%	86.5%	89.8%
Grundy	Sunnyview Nursing Home & Apartments	1311 East 28th St	Trenton	64683	0	154	0	154	58.5%	53.4%	52.9%	48.3%	51.3%	51.7%	52.7%
Cass	Sunrise Nursing & Memory Care	600 East Sunrise Dr	Raymore	64083	0	152	0	152	78.9%	82.2%	83.6%	80.1%	84.5%	86.0%	82.5%
St Louis	Sunrise of Chesterfield	1880 Clarkson Rd	Chesterfield	63017	0	0	95	95		73.7%		100.0%	92.9%	78.9%	86.4%
St Louis	Sunrise of Des Peres	13460 Manchester Rd	Des Peres	63131	0	0	102	102	68.9%	70.7%	66.4%	70.1%	66.1%	57.4%	66.6%
Franklin	Sunset Health Care Center	400 West Park Road	Union	63084	0	120	0	120	91.9%	90.7%	91.3%	89.6%	91.2%	91.3%	91.0%
Dekalb	Sunset Home	1201 South Polk	Maysville	64469	0	60	0	60	55.6%	54.9%	50.1%	51.9%	51.7%	48.7%	52.2%
St Charles	Sunterra Springs Dardenne Prairie	7275 State Highway N	Dardenne Prairie	63368	0	38	0	38	78.1%	86.5%	93.8%	94.6%	93.8%	96.5%	90.5%
Jackson	Sunterra Springs Independence	19200 E 37th Terrace S	Independence	64057	0	38	0	38	87.6%	94.6%	90.9%	93.8%	96.5%	94.7%	93.0%
Greene	Sunterra Springs of Springfield	4935 S. National Ave	Springfield	65810	0	38	0	38	96.5%	94.7%	95.8%	93.4%	96.8%	1.1%	80.0%
Jefferson	Superior Manor of Festus, LLC (Opened 9/28/22)	12827 Hwy TT	Festus	63028	0	55	0	55	83.6%	90.9%	92.5%	87.4%	98.2%	87.3%	90.0%
St Louis	Surrey Place St Luke's Hospital Skilled Nursing	14701 Olive Blvd	Chesterfield	63017	0	130	0	130	58.3%	62.4%	59.7%	56.3%	57.6%	56.5%	58.5%
Saline	Sweet Springs Villa (Closed 5/24/24)	518 E Marshall	Sweet Springs	65351	0	0	0	0	51.6%	48.6%					50.1%
Pettis	Sylvia G Thompson Residence Center, Iı	3333 West Tenth St	Sedalia	65301	0	120	0	120	99.7%	97.9%	99.3%	98.9%	99.4%	98.7%	99.0%
Atchison	Tarkio Rehabilitation & Health Care (Closed 9/28/24)	300 Cedar St	Tarkio	64491	0	0	0	0	22.1%	21.1%	23.2%				22.1%
Jackson	The Hilltop at Blue River	10425 Chestnut Dr	Kansas City	64137	0	160	0	160	81.0%	80.4%	86.2%	81.5%	81.5%	86.4%	82.8%

Printed by the Certificate of Need Program in cooperation with the Division of Regulation and Licensure. (An empty field signifies "no information" either because the facility recently opened, is closed, or did not submit a report for the quarter. See facility name fo special notes.)

\*ALL licensed beds as of March 31, 2025

Survey

\*\*info based on October - December 2023 DRL Survey

Last printing:

Thursday, May 15, 2025

\*\*\*\*\*info based on July - September 2024 DRL Survey
\*\*\*\*\*info based on October - December 2024 DRL

Based on available beds

Page 16 of 18

<sup>\*\*\*</sup>info based on January - March 2024 DRL Survey

<sup>\*\*\*\*</sup>info based on April - June 2024 DRL Survey

County	Facility Name	Address	City	Zip	CON APP	11	censed Be	eds*	4th Qtr 2023	1st Qtr 2024	2nd Qtr 2024	3rd Qtr 2024	4th Qtr 2024	1st Qtr 2025	Average
	•		•		ш	SNF	ICF	TOTAL	%**	%***	%****	%****	%*****	%*****	Average 6 Qtrs
Jackson	The Rehabilitation Center of Independen	1800 S Swope Dr	Independence	64057	0	130	0	130	78.8%	74.5%	72.1%	70.8%	74.7%	86.5%	76.2%
Holt	Tiffany Heights	1531 Nebraska St	Mound City	64470	0	60	0	60	72.3%	72.1%	66.3%	62.1%	65.5%	59.7%	66.3%
Platte	Tiffany Springs Rehabilitation & Health Care Center	9191 N Ambassador Dr.	Kansas City	64154	0	120	0	120	92.9%		94.7%	97.5%	94.4%	94.4%	94.8%
Boone	Tiger Place	2910 Bluff Creek Dr	Columbia	65201	0	0	112	112	51.8%	51.1%	52.3%	52.8%	52.6%	49.8%	51.7%
Jackson	Timberlake Care Center (Closed 4/11/24)	12110 Holmes Rd	Kansas City	64145	0	0	0	0	58.0%	53.4%					55.7%
Moniteau	Tipton Oak Manor	601 West Morgan St	Tipton	65081	0	66	0	66	71.2%	71.2%	73.3%	73.7%	72.7%	74.4%	72.7%
Lincoln	Troy Manor	200 Thompson Dr	Troy	63379	0	130	0	130	74.4%	73.3%	72.0%	68.9%	72.1%	67.3%	71.4%
Barton	Truman Healthcare & Rehabilitation Center	206 West First St	Lamar	64759	0	123	0	123	72.8%	72.7%	73.2%	75.7%	81.7%	81.9%	76.3%
St Clair	Truman Lake Manor, Inc	600 East 7th St	Lowry City	64763	0	120	0	120	49.9%	53.3%	54.9%	57.5%	58.8%	59.6%	55.6%
Adair	Twin Pines Adult Care Center (CON approved 2/23/16)	1900 S Jamison	Kirksville	63501	0	120	0	120	52.4%	54.6%	56.2%	57.1%	56.9%	60.2%	56.2%
St Louis	U-City Forest Manor	1301 Partridge Ave	St Louis	63130	0	120	0	120	64.4%	62.5%	60.2%	59.6%	68.1%	65.3%	63.4%
Franklin	Union Nursing	1080 Marie Lane	Union	63084	0	60	0	60	88.5%	88.7%	89.5%	84.2%	86.3%	85.3%	87.1%
Jackson	University Health Lakewood Care Center	7900 Lees Summit Rd	Kansas City	64139	0	188	0	188	88.5%	82.9%	81.1%	80.2%	74.2%	70.5%	79.6%
Clay	Valley Manor And Rehabilitation Center	1410 Hospital Dr	Excelsior Springs	64024	0	120	0	120	53.3%	51.7%	56.1%	53.3%	53.3%	54.6%	53.7%
Randolph	Valley View Health & Rehabilitation	1600 East Rollins	Moberly	65270	0	96	0	96	84.9%	89.9%	84.5%	85.7%	82.1%	77.6%	84.1%
Boone	Villa at Blue Ridge, The (Repl Columbia Healthcare Ctr)	701 Blue Ridge Road	Columbia	65201	0	97	0	97	66.3%	87.8%	80.6%	66.3%	85.5%	84.9%	78.5%
Jackson	Village at Carroll Park, The	5301 Harry S Truman Dr	Grandview	64030	0	0	93	93	84.9%	86.1%	83.9%	82.8%	86.2%	87.8%	85.3%
Nodaway	Village Care Center, Inc	810 East Edwards St	Maryville	64468	0	46	0	46	53.7%	56.3%	64.3%	71.0%	66.4%	69.2%	63.5%
Johnson	Warrensburg Manor Care Center	400 Care Center Dr	Warrensburg	64093	0	88	0	88	53.9%	54.3%	53.7%	51.2%	52.3%	55.2%	53.4%
Warren	Warrenton Manor	65 State Highway AA	Warrenton	63383	0	120	0	120	72.9%	70.2%	72.8%	71.2%	71.5%	70.5%	71.5%
Benton	Warsaw Health And Rehabilitation Cente	1609 Sunchase Dr	Warsaw	65355	0	90	0	90	91.1%	93.9%	90.3%	89.5%	92.7%	86.5%	90.7%
Jasper	Webb City Health And Rehabilitation Center	2077 Stadium Dr	Webb City	64870	0	120	0	120	89.1%	89.2%	89.0%	86.9%		86.2%	88.1%
Webster	Webco Manor	1687 West Washington	Marshfield	65706	0	90	0	90	47.6%	56.2%	58.7%	60.6%	60.3%	57.7%	56.8%
Montgomery	Wellsville Health Care Center	250 E Locust	Wellsville	63384	0	112	0	112	33.0%			36.4%	42.5%	46.2%	39.5%
Howell	West Vue Nursing and Rehabilitation Center	210 Davis Dr	West Plains	65775	0	130	0	130	81.6%	81.0%	84.4%	81.4%	85.8%	87.9%	83.7%
St Louis	Westchester House, The	550 White Rd	Chesterfield	63017	0	159	0	159	39.7%		52.2%	51.2%	48.3%		47.8%
New Madrid	Westfield Nursing Center (CON App 15-mile replacement on 11/10/22)	302 Stallcup (36°51'40.6 N 89°35'27.9 W)	Sikeston	63801	82	0	0	0							0.0%
Jasper	Westgate	3130 John Duffy Dr	Joplin	64804	0	120	0	120	85.0%	85.9%	89.2%	90.0%	88.3%	86.5%	87.5%
Ralls	Westview Nursing Home	301 West Dunlop St	Center	63436	0	60	0	60	86.9%	95.5%	95.3%	93.4%	94.3%	97.6%	93.8%

Printed by the Certificate of Need Program in cooperation with the Division of Regulation and Licensure. (An empty field signifies "no information" either because the facility recently opened, is closed, or did not submit a report for the quarter. See facility name fo special notes.)

\*ALL licensed beds as of March 31, 2025

Survey

\*\*\*\*\*info based on July - September 2024 DRL Survey \*\*\*\*\*info based on October - December 2024 DRL

Based on available beds

Page 17 of 18

<sup>\*\*</sup>info based on October - December 2023 DRL Survey

<sup>\*\*\*</sup>info based on January - March 2024 DRL Survey

<sup>\*\*\*\*</sup>info based on April - June 2024 DRL Survey

County	Facility Name	Address	City	Zip	CON APP	<u>Li</u> SNF	censed Be	ds* TOTAL	4th Qtr 2023 %**	1st Qtr 2024 %***	2nd Qtr 2024 %****	3rd Qtr 2024 %****	4th Qtr 2024 %*****	1st Qtr 2025 %******	Average 6 Qtrs
Butler	Westwood Hills Health & Rehabilitation Center	3100 Warrior Lane	Poplar Bluff	63901	0	132	0	132	50.0%	48.7%	48.7%	55.5%	53.4%	47.7%	50.7%
Howell	Willow Care Nursing Home	2644 State Route 76	Willow Springs	65793	0	105	0	105	66.1%	63.5%	72.4%	70.3%	68.2%	67.2%	68.0%
St Louis	Willowcreek Wellness & Rehabilitation	250 New Florissant Rd South	Florissant	63031	0	158	0	158	66.2%	68.3%	74.5%	72.4%	66.9%	74.1%	70.4%
Jackson	Wilshire At Lakewood Rehab Center	600 Ne Meadowview Dr	Lees Summit	64064	0	170	0	170	73.5%	77.6%	77.2%	72.0%	72.3%	76.2%	74.8%
Greene	Wilson's Creek Nursing & Rehab	3403 West Mt Vernon	Springfield	65802	0	172	0	172	74.2%	73.8%	74.2%	72.9%	74.7%	74.7%	74.1%
Stoddard	Winchester Nursing Center, INC (Purchase 16 SNF beds from Westfield 10/24/22)	400 Winchester Road	Bernie	63822	0	60	0	60	94.0%	75.0%	80.7%	86.3%	89.3%	86.0%	84.8%
St Charles	Windsor Estates of St Charles (15 SNF beds CON App. 7/24/23)	2150 West Randolph St	St Charles	63301	15	66	0	66	91.8%	84.3%	82.6%	90.8%	91.0%	93.3%	89.0%
Henry	Windsor Healthcare & Rehab Center	809 West Benton	Windsor	65360	0	60	0	60	63.8%	55.4%	60.5%	61.9%	57.9%	61.0%	60.1%
Greene	Woodland Manor	1347 East Valley Watermill Rd	Springfield	65803	0	94	0	94	40.8%	43.0%	87.0%		96.2%	92.7%	63.8%
Jefferson	Woodland Manor Nursing Center	555 Woodland Villas Lane	Arnold	63010	0	178	0	178	74.8%	75.3%	70.0%	74.4%	72.8%	71.6%	73.2%
Worth	Worth County Convalescent Center	503 E 4th St	Grant City	64456	0	50	0	50	47.7%	49.4%	45.0%	43.0%	52.3%	50.7%	48.0%
GRAND TO	TAL FOR MISSOURI:	Number in State:	533		1,249	51,365	1,361	52,726	66.4%	67.0%	68.0%	68.6%	68.4%	68.6%	67.9%

Printed by the Certificate of Need Program in cooperation with the Division of Regulation and Licensure. (An empty field signifies "no information" either because the facility recently opened, is closed, or did not submit a report for the quarter. See facility name fo special notes.)

\*ALL licensed beds as of March 31, 2025

Survey

\*\*info based on October - December 2023 DRL Survey \*\*\*info based on January - March 2024 DRL Survey

\*\*\*\*info based on April - June 2024 DRL Survey

\*\*\*\*\*info based on July - September 2024 DRL Survey
\*\*\*\*\*\*info based on October - December 2024 DRL

